# **Standard Development Timeline**

This section is maintained by the drafting team during the development of the standard and will be removed when the standard is adopted by the NERC Board of Trustees (Board).

# **Description of Current Draft**

This is the initial draft of proposed standard.

| Completed Actions   | Date                        |
|---|-----------------------------|
| Standards Committee (SC) approved Standard Authorization<br>Request (SAR) for posting | March 9, 2016               |
| SAR posted for comment  | March 23–April 21, 2016     |
| SAR posted for comment  | June 1–June 30, 2016        |
| SC Accepted the SAR   | July 20, 2016               |
| 45-day formal comment period with ballot  | January 21–February 8, 2021 |

| Anticipated Actions                      | Date                        |
|--|-----------------------------|
| 45-day formal comment period with ballot | May 11–June 24, 2021        |
| 45-day formal comment period with ballot | August 3–September 16, 2021 |
| Final Ballot                             | October 19–28, 2021         |
| Board adoption                           | November 4, 2021            |

# **A. Introduction**

- 1. Title: Cyber Security BES Cyber System Categorization
- 2. Number: CIP-002-76
- 3. Purpose: To identify and categorize BES Cyber Systems (BCS) and their associated BES Cyber Assets (BCA) for the application of cyber security requirements commensurate with the adverse impact that loss, compromise, or misuse of those BES Cyber SystemsBCS could have on the reliable operation of the BES. Identification and categorization of BES Cyber SystemsBCS support appropriate protection against compromises that could lead to misoperation or instability in the BES.

# 4. Applicability:

**4.1. Functional Entities:** For the purpose of the requirements contained herein, the following list of functional entities will be collectively referred to as "Responsible Entities." For requirements in this standard where a specific functional entity or subset of functional entities are the applicable entity or entities, the functional entity or entities are specified explicitly.

# 4.1.1. Balancing Authority

- **4.1.2. Distribution Provider that owns** one or more of the following Facilities, systems, and equipment for the protection or restoration of the BES:
  - **4.1.2.1.** Each underfrequency load shedding (UFLS) or undervoltage load shedding (UVLS) system that:
    - **4.1.2.1.1.** is part of a Load shedding program that is subject to one or more requirements in a NERC or Regional Reliability Standard; and
    - **4.1.2.1.2.** performs automatic Load shedding under a common control system owned by the Responsible Entity, without human operator initiation, of 300 MW or more.
  - **4.1.2.2.** Each Remedial Action Scheme (RAS) where the Remedial Action SchemeRAS is subject to one or more requirements in a NERC or Regional Reliability Standard.
  - **4.1.2.3.** Each Protection System (excluding UFLS and UVLS) that applies to Transmission where the Protection System is subject to one or more requirements in a NERC or Regional Reliability Standard.
  - **4.1.2.4.** Each Cranking Path and group of Elements meeting the initial switching requirements from a Blackstart Resource up to and including the first interconnection point of the

starting station service of the next generation unit(s) to be started.

- 4.1.3. Generator Operator
- 4.1.4. Generator Owner
- 4.1.5. Reliability Coordinator
- 4.1.6. Transmission Operator
- 4.1.7. Transmission Owner
- **4.2. Facilities:** For the purpose of the requirements contained herein, the following Facilities, systems, and equipment owned by each Responsible Entity in 4.1 above are those to which these requirements are applicable. For requirements in this standard where a specific type of Facilities, system, or equipment or subset of Facilities, systems, and equipment are applicable, these are specified explicitly.
  - **4.2.1. Distribution Provider**: One or more of the following Facilities, systems and equipment owned by the Distribution Provider for the protection or restoration of the BES:
    - **4.2.1.1.** Each UFLS or UVLS System that:
      - **4.2.1.1.1.** is part of a Load shedding program that is subject to one or more requirements in a NERC or Regional Reliability Standard; and
      - **4.2.1.1.2.** performs automatic Load shedding under a common control system owned by the Responsible Entity, without human operator initiation, of 300 MW or more.
    - **4.2.1.2.** Each Remedial Action SchemeRAS where the Remedial Action SchemeRAS is subject to one or more requirements in a NERC or Regional Reliability Standard.
    - **4.2.1.3.** Each Protection System (excluding UFLS and UVLS) that applies to Transmission where the Protection System is subject to one or more requirements in a NERC or Regional Reliability Standard.
    - **4.2.1.4.** Each Cranking Path and group of Elements meeting the initial switching requirements from a Blackstart Resource up to and including the first interconnection point of the starting station service of the next generation unit(s) to be started.
  - **4.2.2. Responsible Entities listed in 4.1 other than Distribution Providers**: All BES Facilities.

- **4.2.3. Exemptions:** The following are exempt from Standard CIP-002-76:
  - **4.2.3.1.** Cyber <u>Assets systems</u> at Facilities regulated by the Canadian Nuclear Safety Commission.
  - **4.2.3.2.** Cyber Assets-systems associated with communication networks and data communication links between discrete Electronic Security Perimeters logically isolated from, but not providing logical isolation for, BCS or Shared Cyber Infrastructure (SCI).
  - **4.2.3.2.** <u>4.2.3.3.</u> <u>Cyber systems associated with communication</u> <u>links between Cyber Assets, Virtual Cyber Assets, or SCI</u> <u>performing logical isolation that extends to one or more</u> <u>geographic locations.</u>
  - **4.2.3.3.4.2.3.4.** The systems, structures, and components that are regulated by the Nuclear Regulatory Commission under a cyber security plan pursuant to 10 C.F.R. Section 73.54.

**4.2.3.4.** For Distribution Providers, the systems and equipment that are not included in section 4.2.1 above.

- Effective Date: See <u>"Project 2016-02 Virtualization</u> Implementation Plan." for CIP-002-6.
- 6. Background: This standard provides "bright line" criteria for applicable Responsible Entities to categorize their BES Cyber Systems based on the impact of their associated Facilities, systems, and equipment, which, if destroyed, degraded, misused, or otherwise rendered unavailable, would affect the reliable operation of the Bulk Electric System. Several concepts provide the basis for the approach to the standard.

Throughout the standards, unless otherwise stated, bulleted items in the requirements are items that are linked with an "or," and numbered items are items that are linked with an "and."

Many references in the Applicability section and the criteria in Attachment 1 of CIP-002 use a threshold of 300 MW for UFLS and UVLS. This particular threshold of 300 MW for UVLS and UFLS was provided in Version 1 of the CIP Cyber Security Standards. The threshold remains at 300 MW since it is specifically addressing UVLS and UFLS, which are last ditch efforts to save the Bulk Electric System. A review of UFLS tolerances defined within regional reliability standards for UFLS program requirements to date indicates that the historical value of 300 MW represents an adequate and reasonable threshold value for allowable UFLS operational tolerances.

#### **BES Cyber Systems**

The CIP Cyber Security Standards use the "BES Cyber System" term primarily to provide a higher level for referencing the object of a requirement. For example, it becomes possible to apply requirements dealing with recovery and malware

protection to a grouping rather than individual Cyber Assets and it becomes clearer in the requirement that malware protection applies to the system as a whole and may not be necessary for every individual device to comply.

Another reason for using the term "BES Cyber System" is to provide a convenient level at which a Responsible Entity can organize their documented implementation of the requirements and compliance evidence. Responsible Entities can use the welldeveloped concept of a *security plan* for each BES Cyber System to document the programs, processes, and plans in place to comply with security requirements.

It is left up to the Responsible Entity to determine the level of granularity at which to identify a BES Cyber System within the qualifications in the definition of BES Cyber System. For example, the Responsible Entity might choose to view an entire plant control system as a single BES Cyber System, or it might choose to view certain components of the plant control system as distinct BES Cyber Systems. The Responsible Entity should take into consideration the operational environment and scope of management when defining the BES Cyber System boundary in order to maximize efficiency in secure operations. Defining the boundary too tightly may result in redundant paperwork and authorizations, while defining the boundary too broadly could make the secure operation of the BES Cyber System difficult to monitor and assess.

#### **Reliable Operation of the BES**

The scope of the CIP Cyber Security Standards is restricted to BES Cyber Systems that would impact the reliable operation of the BES. In order to identify BES Cyber Systems, Responsible Entities determine whether the BES Cyber Systems perform or support any BES reliability function according to those reliability tasks identified for their reliability function and the corresponding functional entity's responsibilities as defined in its relationships with other functional entities in the NERC Functional Model. This ensures that the *initial* scope for consideration includes only those BES Cyber Systems and their associated BES Cyber Assets that perform or support the reliable operation of the BES. The definition of BES Cyber Asset provides the basis for this scoping.

#### **Real-time Operations**

One characteristic of the BES Cyber Asset is a real-time scoping characteristic. The time horizon that is significant for BES Cyber Systems and BES Cyber Assets subject to the application of these CIP Cyber Security Standards is defined as that which is material to real-time operations for the reliable operation of the BES. To provide a better defined time horizon than "Real-time," BES Cyber Assets are those Cyber Assets that, if rendered unavailable, degraded, or misused, would adversely impact the reliable operation of the BES within 15 minutes of the activation or exercise of the compromise. This time window must not include in its consideration the activation of redundant BES Cyber Assets or BES Cyber Systems: from the cyber security standpoint, redundancy does not mitigate cyber security vulnerabilities.

#### **Categorization Criteria**

The criteria defined in Attachment 1 are used to categorize BES Cyber Systems into impact categories. Requirement R1 only requires the discrete identification of BES Cyber Systems for those in the high impact and medium impact categories. All BES Cyber Systems for Facilities not included in Attachment 1 — Impact Rating Criteria, Section 1 or Section 2, and listed in Section 3 default to low impact.

This general process of categorization of BES Cyber Systems based on impact on the reliable operation of the BES is consistent with risk management approaches for the purpose of application of cyber security requirements in the remainder of the CIP Cyber Security Standards.

# Electronic Access Control or Monitoring Systems, Physical Access Control Systems, and Protected Cyber Assets that are associated with BES Cyber Systems

BES Cyber Systems have associated Cyber Assets, which, if compromised, pose a threat to the BES Cyber System by virtue of: (a) their location within the Electronic Security Perimeter (Protected Cyber Assets), or (b) the security control function they perform (Electronic Access Control or Monitoring Systems and Physical Access Control Systems). These Cyber Assets include:

- Electronic Access Control or Monitoring Systems ("EACMS") Examples include: Electronic Access Points, Intermediate Systems, authentication servers (e.g., RADIUS servers, Active Directory servers, Certificate Authorities), security event monitoring systems, and intrusion detection systems.
- Physical Access Control Systems ("PACS") Examples include: authentication servers, card systems, and badge control systems.
- Protected Cyber Assets ("PCA") Examples include, to the extent they are within the ESP: file servers, FTP servers, time servers, LAN switches, networked printers, digital fault recorders, and emission monitoring systems.

# **B. Requirements and Measures**

- **R1.** Each Responsible Entity shall implement a process that considers each of the following assets for purposes of parts 1.1 through 1.3: [Violation Risk Factor: High] [Time Horizon: Operations Planning]
  - i. Control Centers and backup Control Centers;
  - ii. Transmission stations and substations;
  - iii. Generation resources;
  - iv. Systems and facilities critical to system restoration, including Blackstart Resources and Cranking Paths and initial switching requirements;
  - v. Remedial Action Schemes<u>RAS</u> that support the reliable operation of the Bulk Electric System; and
  - vi. For Distribution Providers, Protection Systems specified in Applicability section 4.2.1 above.
  - **1.1.** Identify each of the high impact <u>BES Cyber System</u><u>BCS</u> according to Attachment 1, Section 1, if any, at each asset;
  - **1.2.** Identify each of the medium impact <u>BES Cyber System</u><u>BCS</u> according to Attachment 1, Section 2, if any, at each asset; and
  - **1.3.** Identify each asset that contains a low impact <u>BES Cyber SystemBCS or SCI that</u> hosts any portion of a low impact BCS according to Attachment 1, Section 3, if any (a discrete list of low impact <u>BES Cyber Systems BCS or SCI that hosts any</u> portion of a low impact BCS is not required).
  - **1.4.** Identify associated SCI that hosts any portion of the high impact BCS identified in Part 1.1 above or their associated Electronic Access Control or Monitoring Systems (EACMS), Physical Access Control Systems (PACS) or Protected Cyber Assets (PCAs).
  - **1.5.** Identify associated SCI that hosts any portion of the medium impact BES Cyber SystemBCS identified in Part 1.2 above or their associated EACMS, PACS or PCAs.
- M1. Acceptable evidence includes, but is not limited to, dated electronic or physical lists required by Requirement R1, and Parts 1.1, and 1.2, 1.4 and 1.5.
- **R2.** Each Responsible Entity shall: [Violation Risk Factor: Lower] [Time Horizon: Operations Planning]
  - **2.1.** Review the identifications in Requirement R1 and its parts (and update them if there are changes identified) at least once every 15 calendar months, even if it has no identified items in Requirement R1, and
  - **2.2.** Have its CIP Senior Manager or delegate approve the identifications required by Requirement R1 at least once every 15 calendar months, even if it has no identified items in Requirement R1.

M2. Acceptable evidence includes, but is not limited to, electronic or physical dated records to demonstrate that the Responsible Entity has reviewed and updated, where necessary, the identifications required in Requirement R1 and its parts, and has had its CIP Senior Manager or delegate approve the identifications required in Requirement R1 and its parts at least once every 15 calendar months, even if it has none identified in Requirement R1 and its parts, as required by Requirement R2.

# C. Compliance

- 1. Compliance Monitoring Process:
  - **1.1. Compliance Enforcement Authority:** "Compliance Enforcement Authority" means NERC or the Regional Entity, or any entity as otherwise designated by an Applicable Governmental Authority, in their respective roles of monitoring and/or enforcing compliance with mandatory and enforceable Reliability Standards in their respective jurisdictions.
  - **1.2.** Evidence Retention: The following evidence retention period(s) identify the period of time an entity is required to retain specific evidence to demonstrate compliance. For instances where the evidence retention period specified below is shorter than the time since the last audit, the CEA may ask an entity to provide other evidence to show that it was compliant for the full time period since the last audit.

The Responsible Entity shall keep data or evidence to show compliance as identified below unless directed by its CEA to retain specific evidence for a longer period of time as part of an investigation:

- Each Responsible Entity shall retain evidence of each requirement in this standard for three calendar years.
- If a Responsible Entity is found non-compliant, it shall keep information related to the non-compliance until mitigation is complete and approved or for the time specified above, whichever is longer.
- The CEA shall keep the last audit records and all requested and submitted subsequent audit records.
- **1.3.** Compliance Monitoring and Enforcement Program: As defined in the NERC Rules of Procedure, "Compliance Monitoring and Enforcement Program" refers to the identification of the processes that will be used to evaluate data or information for the purpose of assessing performance or outcomes with the associated Reliability Standard.

**1.4.** Additional Compliance Information:

None.

# **Violation Severity Levels**

| - " | Time                                 |      |  | Violation Severity Levels (CIP-002-76)   |  |  |  |  |
|-----|--------------------------------------|------|--|--|--|--|--|--|
| R # | Horizon                              | VRF  | Lower VSL  | Moderate VSL   | High VSL   | Severe VSL   |  |  |
| R1. | <b>Operations</b><br><b>Planning</b> | High | For Responsible<br>Entities with more<br>than a total of 40 BES<br>assets in Requirement<br>R1, five percent or<br>fewer BES assets have<br>not been considered<br>according to<br>Requirement R1;<br>OR<br>For Responsible<br>Entities with a total of<br>40 or fewer BES assets,<br>2 or fewer BES assets<br>in Requirement R1,<br>have not been<br>considered according<br>to Requirement R1;<br>OR<br>For Responsible<br>Entities with more<br>than a total of 100<br>high and medium<br>impact <u>BES Cyber</u> | For Responsible<br>Entities with more<br>than a total of 40 BES<br>assets in Requirement<br>R1, more than five<br>percent but less than<br>or equal to 10 percent<br>of BES assets have not<br>been considered,<br>according to<br>Requirement R1;<br>OR<br>For Responsible<br>Entities with a total of<br>40 or fewer BES assets,<br>more than two, but<br>fewer than or equal to<br>four BES assets in<br>Requirement R1, have<br>not been considered<br>according to<br>Requirement R1;<br>OR | For Responsible<br>Entities with more<br>than a total of 40 BES<br>assets in Requirement<br>R1, more than 10<br>percent but less than<br>or equal to 15 percent<br>of BES assets have not<br>been considered,<br>according to<br>Requirement R1;<br>OR<br>For Responsible<br>Entities with a total of<br>40 or fewer BES assets,<br>more than four, but<br>fewer than or equal to<br>six BES assets in<br>Requirement R1, have<br>not been considered<br>according to<br>Requirement R1;<br>OR | For Responsible<br>Entities with more<br>than a total of 40 BES<br>assets in Requirement<br>R1, more than 15<br>percent of BES assets<br>have not been<br>considered, according<br>to Requirement R1;<br>OR<br>For Responsible<br>Entities with a total of<br>40 or fewer BES assets,<br>more than six BES<br>assets in Requirement<br>R1, have not been<br>considered according<br>to Requirement R1;<br>OR<br>For Responsible<br>Entities with more<br>than a total of 100<br>high and medium<br>impact <u>BES Cyber</u> |  |  |

|     | Time                 | Time VRF<br>Horizon |  | Violation Severity L  | evels (CIP-002- <u>7</u> 6)  |   |
|-----|----------------------|---------------------|--|---|--|---|
| R # | <sup>#</sup> Horizon |                     | Lower VSL  | Moderate VSL  | High VSL   | Severe VSL  |
|     |                      |                     | SystemsBCS, and<br>associated SCI, five<br>percent or fewer of<br>identified BES Cyber<br>SystemsBCS or<br>associated SCI have<br>not been categorized<br>or have been<br>incorrectly categorized<br>at a lower category;<br>OR<br>For Responsible<br>Entities with a total of<br>100 or fewer high and<br>medium impact BES<br>Cyber SystemsBCS and<br>associated SCI, five or<br>fewer identified BES<br>Cyber SystemsBCS or<br>associated SCI have<br>not been categorized<br>or have been<br>incorrectly categorized<br>at a lower category.<br>OR | For Responsible<br>Entities with more<br>than a total of 100<br>high and medium<br>impact BES Cyber<br>SystemsBCS and<br>associated SCI, more<br>than five percent but<br>less than or equal to<br>10 percent of<br>identified BES Cyber<br>SystemsBCS or<br>associated SCI have<br>not been categorized<br>or have been<br>incorrectly categorized<br>at a lower category;<br>OR<br>For Responsible<br>Entities with a total of<br>100 or fewer high and<br>medium impact and<br>BES Cyber SystemsBCS<br>and associated SCI,<br>more than five but less<br>than or equal to 10<br>identified BES Cyber | For Responsible<br>Entities with more<br>than a total of 100<br>high or medium<br>impact BES Cyber<br>SystemsBCS and<br>associated SCI, more<br>than 10 percent but<br>less than or equal to<br>15 percent of<br>identified BES Cyber<br>SystemsBCS or<br>associated SCI have<br>not been categorized<br>or have been<br>incorrectly categorized<br>at a lower category;<br>OR<br>For Responsible<br>Entities with a total of<br>100 or fewer high or<br>medium impact and<br>BES Cyber AssetsBCS<br>and associated SCI,<br>more than 10 but less<br>than or equal to 15<br>identified BES Cyber | SystemsBCS and<br>associated SCI, more<br>than 15 percent of<br>identified BES Cyber<br>SystemsBCS or<br>associated SCI have<br>not been categorized<br>or have been<br>incorrectly categorized<br>at a lower category;<br>OR<br>For Responsible<br>Entities with a total of<br>100 or fewer high and<br>medium impact BES<br>Cyber SystemsBCS and<br>associated SCI, more<br>than 15 identified BES<br>Cyber SystemsBCS or<br>associated SCI have<br>not been categorized<br>or have been<br>incorrectly categorized<br>at a lower category.<br>OR |

| D. // | Time        | VDE | Violation Severity Levels (CIP-002-76)   |   |   |  |  |
|-------|-------------|-----|--|---|---|--|--|
| R #   | R # Horizon | VRF | Lower VSL  | Moderate VSL  | High VSL  | Severe VSL   |  |
|       |             |     | For Responsible<br>Entities with more<br>than a total of 100<br>high and medium<br>impact BES Cyber<br>SystemsBCS, and<br>associated SCI, five<br>percent or fewer high<br>or medium BES Cyber<br>SystemsBCS or<br>associated SCI, have<br>not been identified;<br>OR<br>For Responsible<br>Entities with a total of<br>100 or fewer high and<br>medium impact BES<br>Cyber SystemsBCS, or<br>associated SCI, five or<br>fewer high or medium<br>BES Cyber SystemsBCS<br>or associated SCI, have<br>not been identified. | SystemsBCS or<br>associated SCI have<br>not been categorized<br>or have been<br>incorrectly categorized<br>at a lower category.<br>OR<br>For Responsible<br>Entities with more<br>than a total of 100<br>high and medium<br>impact BES Cyber<br>SystemsBCS and<br>associated SCI, more<br>than five percent but<br>less than or equal to<br>10 percent high or<br>medium BES Cyber<br>SystemsBCS or<br>associated SCI have<br>not been identified;<br>OR<br>For Responsible<br>Entities with a total of<br>100 or fewer high and<br>medium impact BES | Assets-BCS or<br>associated SCI have<br>not been categorized<br>or have been<br>incorrectly categorized<br>at a lower category.<br>OR<br>For Responsible<br>Entities with more<br>than a total of 100<br>high and medium<br>impact BES Cyber<br>SystemsBCS and<br>associated SCI, more<br>than 10 percent but<br>less than or equal to<br>15 percent high or<br>medium BES Cyber<br>SystemsBCS or<br>associated SCI have<br>not been identified;<br>OR<br>For Responsible<br>Entities with a total of<br>100 or fewer high and<br>medium impact BES | For Responsible<br>Entities with more<br>than a total of 100<br>high and medium<br>impact BES Cyber<br>SystemsBCS and<br>associated SCI, more<br>than 15 percent of<br>high or medium<br>impact BES Cyber<br>SystemsBCS or<br>associated SCI have<br>not been identified;<br>OR<br>For Responsible<br>Entities with a total of<br>100 or fewer high and<br>medium impact BES<br>Cyber SystemsBCS and<br>associated SCI, more<br>than 15 high or<br>medium impact BES<br>Cyber SystemsBCS or<br>associated SCI have<br>not been identified. |  |

# CIP-002-7 Cyber Security – BES Cyber System Categorization

| ъ # Time |                        | VDE   | Violation Severity Levels (CIP-002-76)  |   |   |   |  |
|----------|------------------------|-------|---|---|---|---|--|
| R #      | Horizon                | VRF   | Lower VSL   | Moderate VSL  | High VSL  | Severe VSL  |  |
|          |                        |       |   | Cyber Systems <u>BCS and</u><br>associated SCI, more<br>than five but less than<br>or equal to 10 high or<br>medium <u>BES Cyber</u><br>Systems <u>BCS or</u><br>associated SCI have<br>not been identified.  | Cyber Systems <u>BCS and</u><br>associated SCI, more<br>than 10 but less than<br>or equal to 15 high or<br>medium <u>BES Cyber</u><br>Systems <u>BCS or</u><br>associated SCI have<br>not been identified.  |   |  |
| R2.      | Operations<br>Planning | Lower | The Responsible Entity<br>did not complete its<br>review and update for<br>the identification<br>required for<br><u>Requirement</u> R1 within<br>15 calendar months<br>but less than or equal<br>to 16 calendar months<br>of the previous review.<br>( <u>Requirement R2 Part</u><br><u>R2.1</u> )<br>OR<br>The Responsible Entity<br>did not complete its<br>approval of the<br>identifications<br>required by | The Responsible Entity<br>did not complete its<br>review and update for<br>the identification<br>required for<br><u>Requirement</u> R1 within<br>16 calendar months<br>but less than or equal<br>to 17 calendar months<br>of the previous review.<br>( <u>Requirement R2 Part</u><br><u>R2.1</u> )<br>OR<br>The Responsible Entity<br>failed to complete its<br>approval of the<br>identifications<br>required by | The Responsible Entity<br>did not complete its<br>review and update for<br>the identification<br>required for<br><u>Requirement</u> R1 within<br>17 calendar months<br>but less than or equal<br>to 18 calendar months<br>of the previous review.<br>( <u>Requirement R2 Part</u><br><u>R2.1</u> )<br>OR<br>The Responsible Entity<br>failed to complete its<br>approval of the<br>identifications<br>required by | The Responsible Entity<br>did not complete its<br>review and update for<br>the identification<br>required for<br><u>Requirement</u> R1 within<br>18 calendar months of<br>the previous review.<br>( <u>Requirement R2 Part</u><br><del>R</del> 2.1)<br>OR<br>The Responsible Entity<br>failed to complete its<br>approval of the<br>identifications<br>required by<br><u>Requirement</u> R1 by the<br>CIP Senior Manager or |  |

| D # | R# Time | VRF | Violation Severity Levels (CIP-002-74)   |  |  |  |  |
|-----|---------|-----|--|--|--|--|--|
| K # | Horizon |     | Lower VSL  | Moderate VSL   | High VSL   | Severe VSL   |  |
|     |         |     | Requirement R1 by the<br>CIP Senior Manager or<br>delegate according to<br>Requirement R2 within<br>15 calendar months<br>but less than or equal<br>to 16 calendar months<br>of the previous<br>approval.<br>(Requirement R2 Part<br>R2.2) | Requirement R1 by the<br>CIP Senior Manager or<br>delegate according to<br>Requirement R2 within<br>16 calendar months<br>but less than or equal<br>to 17 calendar months<br>of the previous<br>approval.<br>(Requirement R2 Part<br>R2.2) | Requirement R1 by the<br>CIP Senior Manager or<br>delegate according to<br>Requirement R2 within<br>17 calendar months<br>but less than or equal<br>to 18 calendar months<br>of the previous<br>approval.<br>(Requirement R2 Part<br>R2.2) | delegate according to<br>Requirement R2 within<br>18 calendar months of<br>the previous approval.<br>( <u>Requirement R2 Part</u><br><del>R</del> 2.2) |  |

# **D. Regional Variances**

None.

# **E. Associated Documents**

- See <u>"Project 2016-02 Virtualization</u> Implementation Plan-for CIP-002 76."
- See Appendix 1. The Interpretation in Appendix 1 was developed under a prior version of the Reliability Standard, CIP 002-5.1, and is being carried forward to subsequent versions.

# **Version History**

| Version | Date     | Action   | Change Tracking   |
|---------|----------|--|---|
| 1       | 1/16/06  | R3.2 — Change "Control Center" to<br>"control center."   | 3/24/06   |
| 2       | 9/30/09  | Modifications to clarify the<br>requirements and to bring the<br>compliance elements into conformance<br>with the latest guidelines for<br>developing compliance elements of<br>standards. |   |
|         |          | Removal of reasonable business judgment.   |   |
|         |          | Replaced the RRO with the RE as a Responsible Entity.  |   |
|         |          | Rewording of Effective Date.   |   |
|         |          | Changed compliance monitor to<br>Compliance Enforcement Authority.   |   |
| 3       | 12/16/09 | Updated version number from -2 to -3.  | Update  |
|         |          | Approved by the NERC Board of Trustees.  |   |
| 3       | 3/31/10  | Approved by FERC.  |   |
| 4       | 12/30/10 | Modified to add specific criteria for Critical Asset identification.   | Update  |
| 4       | 1/24/11  | Approved by the NERC Board of Trustees.  | Update  |
| 5       | 11/26/12 | Adopted by the NERC Board Trustees.  | Modified to<br>coordinate with<br>other CIP<br>standards and to<br>revise format to<br>use RBS<br>Template. |

# CIP-002-7 Cyber Security – BES Cyber System Categorization

| Version  | Date       | Action   | Change Tracking             |
|----------|------------|--|-----------------------------|
| 5.1      | 9/30/13    | Replaced "Devices" with "Systems" in a definition in background section. | Errata                      |
| 5.1      | 11/22/13   | FERC Order issued approving CIP-002-<br>5.1.                             |                             |
| 5.1a     | 11/02/16   | Adopted by the NERC Board of Trustees.                                   |                             |
| 5.1a     | 12/14/2016 | FERC letter Order approving CIP-002-<br>5.1a. Docket No. RD17-2-000.     |                             |
| 6        | 5/14/2020  | Adopted by the NERC Board of Trustees.                                   | Modified<br>Criterion 2.12. |
| <u>Z</u> | <u>TBD</u> | Virtualization conforming changes  |                             |

# Attachment 1 – Impact Rating Criteria

# **Impact Rating Criteria**

The criteria defined in Attachment 1 do not constitute stand-alone compliance requirements, but are criteria characterizing the level of impact and are referenced by requirements.

# 1. High Impact Rating

Each **BES Cyber System BCS** used by and located at any of the following:

- **1.1.** Each Control Center or backup Control Center used to perform the functional obligations of the Reliability Coordinator.
- **1.2.** Each Control Center or backup Control Center used to perform the functional obligations of the Balancing Authority: 1) for generation equal to or greater than an aggregate of 3000 MW in a single Interconnection, or 2) for one or more of the assets that meet criterion 2.3, 2.6, or 2.9.
- **1.3.** Each Control Center or backup Control Center used to perform the functional obligations of the Transmission Operator for one or more of the assets that meet criterion 2.2, 2.4, 2.5, 2.7, 2.8, 2.9, or 2.10.
- **1.4.** Each Control Center or backup Control Center used to perform the functional obligations of the Generator Operator for one or more of the assets that meet criterion 2.1, 2.3, 2.6, or 2.9.

# 2. Medium Impact Rating

Each <u>BES Cyber SystemBCS</u>, not included in Section 1 above, associated with any of the following:

- 2.1. Commissioned generation, by each group of generating units at a single plant location, with an aggregate highest rated net Real Power capability of the preceding 12 calendar months equal to or exceeding 1500 MW in a single Interconnection. For each group of generating units, the only <u>BES Cyber SystemsBCS</u> that meet this criterion are those each discrete shared <u>BES Cyber SystemsBCS</u> that could, within 15 minutes, adversely impact the reliable operation of any combination of units that in aggregate equal or exceed 1500 MW in a single Interconnection.
- 2.2. Each BES reactive resource or group of resources at a single location (excluding generation Facilities) with an aggregate maximum Reactive Power nameplate rating of 1000 MVAR or greater (excluding those at generation Facilities). The only <u>BES Cyber SystemsBCS</u> that meet this criterion are those shared <u>BES Cyber SystemsBCS</u> that could, within 15 minutes, adversely impact the reliable operation of any combination of resources that in aggregate equal or exceed 1000 MVAR.
- **2.3.** Each generation Facility that its Planning Coordinator or Transmission Planner designates, and informs the Generator Owner or Generator Operator, as necessary to avoid an Adverse Reliability Impact in the planning horizon of more than one year.

- **2.4.** Transmission Facilities operated at 500 kV or higher. For the purpose of this criterion, the collector bus for a generation plant is not considered a Transmission Facility, but is part of the generation interconnection Facility.
- 2.5. Transmission Facilities that are operating between 200 kV and 499 kV at a single station or substation, where the station or substation is connected at 200 kV or higher voltages to three or more other Transmission stations or substations and has an "aggregate weighted value" exceeding 3000 according to the table below. The "aggregate weighted value" for a single station or substation is determined by summing the "weight value per line" shown in the table below for each incoming and each outgoing BES Transmission Line that is connected to another Transmission station or substation. For the purpose of this criterion, the collector bus for a generation plant is not considered a Transmission Facility, but is part of the generation interconnection Facility.

| Voltage Value of a Line           | Weight Value per Line |
|-----------------------------------|-----------------------|
| less than 200 kV (not applicable) | (not applicable)      |
| 200 kV to 299 kV                  | 700                   |
| 300 kV to 499 kV                  | 1300                  |
| 500 kV and above                  | 0                     |

- 2.6. Generation at a single plant location or Transmission Facilities at a single station or substation location that are identified by its Reliability Coordinator, Planning Coordinator, or Transmission Planner as critical to the derivation of Interconnection Reliability Operating Limits (IROLs) and their associated contingencies.
- **2.7.** Transmission Facilities identified as essential to meeting Nuclear Plant Interface Requirements.
- **2.8.** Transmission Facilities, including generation interconnection Facilities, providing the generation interconnection required to connect generator output to the Transmission Systems that, if destroyed, degraded, misused, or otherwise rendered unavailable, would result in the loss of the generation Facilities identified by any Generator Owner as a result of its application of Attachment 1, criterion 2.1 or 2.3.
- 2.9. Each Remedial Action Scheme (RAS) or automated switching System that operates BES Elements, that, if destroyed, degraded, misused or otherwise rendered unavailable, would cause one or more Interconnection Reliability Operating Limits (IROLs) violations for failure to operate as designed or cause a reduction in one or more IROLs if destroyed, degraded, misused, or otherwise rendered unavailable.
- **2.10.** Each system or group of Elements that performs automatic Load shedding under a common control system, without human operator initiation, of 300 MW or more

implementing undervoltage load shedding (UVLS) or underfrequency load shedding (UFLS) under a load shedding program that is subject to one or more requirements in a NERC or regional reliability standard.

- **2.11.** Each Control Center or backup Control Center, not already included in High Impact Rating above, used to perform the functional obligations of the Generator Operator for an aggregate highest rated net Real Power capability of the preceding 12 calendar months equal to or exceeding 1500 MW in a single Interconnection.
- 2.12. Each Control Center or backup Control Center, not included in the High Impact Rating, used to perform the reliability tasks of a Transmission Operator in real-time to monitor and control BES Transmission Lines with an "aggregate weighted value" exceeding 6000 according to the table below. The "aggregate weighted value" for a Control Center or backup Control Center is determined by summing the "weight value per line" shown in the table below for each BES Transmission Line monitored and controlled by the Control Center or backup Control Center.

| Voltage Value of a Line           | Weight Value per Line |
|-----------------------------------|-----------------------|
| less than 100 kV (not applicable) | (not applicable)      |
| 100 kV to 199 kV                  | 250                   |
| 200 kV to 299 kV                  | 700                   |
| 300 kV to 499 kV                  | 1300                  |
| 500 kV and above                  | 0                     |

**2.13.** Each Control Center or backup Control Center, not already included in High Impact Rating above, used to perform the functional obligations of the Balancing Authority for generation equal to or greater than an aggregate of 1500 MW in a single Interconnection.

# 3. Low Impact Rating

**BES Cyber Systems**BCS not included in Sections 1 or 2 above that are associated with any of the following assets and that meet the applicability qualifications in Section 4 - Applicability, part 4.2 – Facilities, of this standard:

- **3.1.** Control Centers and backup Control Centers.
- **3.2.** Transmission stations and substations.
- **3.3.** Generation resources.
- **3.4.** Systems and facilities critical to system restoration, including Blackstart Resources and Cranking Paths and initial switching requirements.

- **3.5.** Remedial Action Schemes<u>RAS</u> that support the reliable operation of the Bulk Electric System.
- **3.6.** For Distribution Providers, Protection Systems specified in Applicability section 4.2.1 above.

# **Guidelines and Technical Basis**

Section 4 – Scope of Applicability of the CIP Cyber Security Standards Section "4. Applicability" of the standards provides important information for Responsible Entities to determine the scope of the applicability of the CIP Cyber Security Requirements.

Section "4.1. Functional Entities" is a list of NERC functional entities to which the standard applies. If the entity is registered as one or more of the functional entities listed in section 4.1, then the NERC CIP Cyber Security Standards apply. Note that there is a qualification in section 4.1 that restricts the applicability in the case of Distribution Providers to only those that own certain types of systems and equipment listed in 4.2.

Section "4.2. Facilities" defines the scope of the Facilities, systems, and equipment owned by the Responsible Entity, as qualified in section 4.1, that is subject to the requirements of the standard. In addition to the set of BES Facilities, Control Centers, and other systems and equipment, the list includes the qualified set of systems and equipment owned by Distribution Providers. While the NERC Glossary term "Facilities" already includes the BES characteristic, the additional use of the term BES here is meant to reinforce the scope of applicability of these Facilities, systems, and equipment that is subject to the standards. This in effect sets the scope of Facilities, systems, and equipment that is cope of Facilities, systems, and equipment to which the criteria in Attachment 1 apply. This is important because it determines the balance of these Facilities, systems, and equipment that are Low Impact once those that qualify under the High and Medium Impact categories are filtered out.

For the purpose of identifying groups of Facilities, systems, and equipment, whether by location or otherwise, the Responsible Entity identifies assets as described in Requirement R1 of CIP-002-6. This is a process familiar to Responsible Entities that have to comply with versions 1, 2, 3, and 4 of the CIP standards for Critical Assets. As in versions 1, 2, 3, and 4, Responsible Entities may use substations, generation plants, and Control Centers at single site locations as identifiers of these groups of Facilities, systems, and equipment.

# CIP-002-6

CIP-002-6 requires that applicable Responsible Entities categorize their BES Cyber Systems and associated BES Cyber Assets according to the criteria in Attachment 1. A BES Cyber Asset includes in its definition, "...that if rendered unavailable, degraded, or misused would, within 15 minutes adversely impact the reliable operation of the BES."

The following provides guidance that a Responsible Entity may use to identify the BES Cyber Systems that would be in scope. The concept of BES reliability operating service is useful in providing Responsible Entities with the option of a defined process for scoping those BES Cyber Systems that would be subject to CIP 002-6. The concept includes a number of named BES reliability operating services. These named services include:

Dynamic Response to BES conditions

- Balancing Load and Generation
- Controlling Frequency (Real Power)
- Controlling Voltage (Reactive Power)
- Managing Constraints
- Monitoring & Control
- Restoration of BES
- Situational Awareness
- Inter-Entity Real-Time Coordination and Communication

Responsibility for the reliable operation of the BES is spread across all Entity Registrations. Each entity registration has its own special contribution to reliable operations and the following discussion helps identify which entity registration, in the context of those functional entities to which these CIP standards apply, performs which reliability operating service, as a process to identify BES Cyber Systems that would be in scope. The following provides guidance for Responsible Entities to determine applicable reliability operations services according to their Function Registration type.

| Entity Registration         | RC | <del>BA</del> | TOP | ŦO | Đ₽ | GOP | 60 |
|-----------------------------|----|---------------|-----|----|----|-----|----|
| Dynamic Response            |    | ×             | ×   | ¥  | ¥  | ×   | ¥  |
| Balancing Load & Generation | ×  | ¥             | ×   | ¥  | ¥  | ×   | ¥  |
| Controlling Frequency       |    | ×             |     |    |    | ×   | ¥  |
| Controlling Voltage         |    |               | ×   | ¥  | ¥  |     | ¥  |
| Managing Constraints        | ×  |               | ×   |    |    | ×   |    |
| Monitoring and Control      |    |               | ×   |    |    | ×   |    |
| Restoration                 |    |               | ×   |    |    | ×   |    |
| Situation Awareness         | ×  | ¥             | ×   |    |    | ×   |    |
| Inter-Entity coordination   | ×  | ×             | ×   | ¥  |    | ×   | ¥  |

#### **Dynamic Response**

The Dynamic Response Operating Service includes those actions performed by BES Elements or subsystems which are automatically triggered to initiate a response to a BES condition. These actions are triggered by a single element or control device or a combination of these elements or devices in concert to perform an action or cause a condition in reaction to the triggering action or condition. The types of dynamic responses that may be considered as potentially having an impact on the BES are:

- Spinning reserves (contingency reserves)
  - Providing actual reserve generation when called upon (GO,GOP)
  - Monitoring that reserves are sufficient (BA)
- Governor Response
  - Control system used to actuate governor response (GO)
- Protection Systems (transmission & generation)
  - Lines, buses, transformers, generators (DP, TO, TOP, GO, GOP)
  - Zone protection for breaker failure (DP, TO, TOP)
  - Breaker protection (DP, TO, TOP)
  - Current, frequency, speed, phase (TO, TOP, GO, GOP)
- Remedial Action Schemes
  - Sensors, relays, and breakers, possibly software (DP, TO, TOP)
- Under and Over Frequency relay protection (includes automatic load shedding)
  - Sensors, relays & breakers (DP)
- Under and Over Voltage relay protection (includes automatic load shedding)
  - Sensors, relays & breakers (DP)
- Power System Stabilizers (GO)

#### **Balancing Load and Generation**

The Balancing Load and Generation Operations Service includes activities, actions and conditions necessary for monitoring and controlling generation and load in the operations planning horizon and in real-time. Aspects of the Balancing Load and Generation function include, but are not limited to:

- Calculation of Area Control Error (ACE)
  - Field data sources (real time tie flows, frequency sources, time error, etc) (TO, TOP)
  - Software used to perform calculation (BA)
- Demand Response
  - Ability to identify load change need (BA)
  - Ability to implement load changes (TOP, DP)
- Manually Initiated Load shedding
  - Ability to identify load change need (BA)
  - Ability to implement load changes (TOP, DP)
- Non-spinning reserve (contingency reserve)

- Know generation status, capability, ramp rate, start time (GO, BA)
- Start units and provide energy (GOP)

#### **Controlling Frequency (Real Power)**

The Controlling Frequency Operations Service includes activities, actions and conditions which ensure, in real time, that frequency remains within bounds acceptable for the reliability or operability of the BES. Aspects of the Controlling Frequency function include, but are limited to:

- Generation Control (such as AGC)
  - ACE, current generator output, ramp rate, unit characteristics (BA, GOP, GO)
  - Software to calculate unit adjustments (BA)
  - Transmit adjustments to individual units (GOP)
  - Unit controls implementing adjustments (GOP)
- Regulation (regulating reserves)
  - Frequency source, schedule (BA)
  - Governor control system (GO)

### **Controlling Voltage (Reactive Power)**

The Controlling Voltage Operations Service includes activities, actions and conditions which ensure, in real time, that voltage remains within bounds acceptable for the reliability or operability of the BES. Aspects of the Controlling Voltage function include, but are not limited to:

- Automatic Voltage Regulation (AVR)
  - Sensors, stator control system, feedback (GO)
- Capacitive resources
  - Status, control (manual or auto), feedback (TOP, TO, DP)
- Inductive resources (transformer tap changer, or inductors)
  - Status, control (manual or auto), feedback (TOP,TO,DP)
- Static VAR Compensators (SVC)
  - Status, computations, control (manual or auto), feedback (TOP, TO, DP)

#### **Managing Constraints**

Managing Constraints includes activities, actions and conditions that are necessary to ensure that elements of the BES operate within design limits and constraints established for the reliability and operability of the BES. Aspects of the Managing Constraints include, but are not limited to:

Available Transfer Capability (ATC) (TOP)

- Interchange schedules (TOP, RC)
- Generation re dispatch and unit commit (GOP)
- Identify and monitor SOL's & IROL's (TOP, RC)
- Identify and monitor Flow gates (TOP, RC)

# **Monitoring and Control**

Monitoring and Control includes those activities, actions and conditions that provide monitoring and control of BES Elements. An example aspect of the Control and Operation function is:

- All methods of operating breakers and switches
  - SCADA (TOP, GOP)
  - Substation automation (TOP)

# **Restoration of BES**

The Restoration of BES Operations Service includes activities, actions and conditions necessary to go from a shutdown condition to an operating condition delivering electric power without external assistance. Aspects of the Restoration of BES function include, but are not limited to:

- Restoration including planned cranking path
  - Through black start units (TOP, GOP)
  - Through tie lines (TOP, GOP)
- Off-site power for nuclear facilities. (TOP, TO, BA, RC, DP, GO, GOP)
- Coordination (TOP, TO, BA, RC, DP, GO, GOP)

# **Situational Awareness**

The Situational Awareness function includes activities, actions and conditions established by policy, directive or standard operating procedure necessary to assess the current condition of the BES and anticipate effects of planned and unplanned changes to conditions. Aspects of the Situation Awareness function include:

- Monitoring and alerting (such as EMS alarms) (TOP, GOP, RC, BA)
- Change management (TOP,GOP,RC,BA)
- Current Day and Next Day planning (TOP)
- Contingency Analysis (RC)
- Frequency monitoring (BA, RC)

# **Inter-Entity Coordination**

The Inter-Entity coordination and communication function includes activities, actions, and conditions established by policy, directive, or standard operating procedure necessary for the coordination and communication between Responsible Entities to ensure the reliability and

operability of the BES. Aspects of the Inter-Entity Coordination and Communication function include:

- Scheduled interchange (BA,TOP,GOP,RC)
- Facility operational data and status (TO, TOP, GO, GOP, RC, BA)
- Operational directives (TOP, RC, BA)

### **Applicability to Distribution Providers**

It is expected that only Distribution Providers that own or operate facilities that qualify in the Applicability section will be subject to these Version 5 Cyber Security Standards. Distribution Providers that do not own or operate any facility that qualifies are not subject to these standards. The qualifications are based on the requirements for registration as a Distribution Provider and on the requirements applicable to Distribution Providers in NERC Standard EOP-005.

### **Requirement R1:**

Requirement R1 implements the methodology for the categorization of BES Cyber Systems according to their impact on the BES. Using the traditional risk assessment equation, it reduces the measure of the risk to an impact (consequence) assessment, assuming the vulnerability index of 1 (the Systems are assumed to be vulnerable) and a probability of threat of 1 (100 percent). The criteria in Attachment 1 provide a measure of the impact of the BES assets supported by these BES Cyber Systems.

#### Attachment 1

#### **Overall Application**

In the application of the criteria in Attachment 1, Responsible Entities should note that the approach used is based on the impact of the BES Cyber System as measured by the bright-line criteria defined in Attachment 1.

When the drafting team uses the term "Facilities," there is some latitude to Responsible Entities to determine included Facilities. The term Facility is defined in the NERC Glossary of Terms as, "A set of electrical equipment that operates as a single Bulk Electric System Element (e.g., a line, a generator, a shunt compensator, transformer, etc.)." In most cases, the criteria refer to a group of Facilities in a given location that supports the reliable operation of the BES. For example, for Transmission assets, the substation may be designated as the group of Facilities. However, in a substation that includes equipment that supports BES operations along with equipment that only supports Distribution operations, the Responsible Entity may be better served to consider only the group of Facilities that supports BES operation. In that case, the Responsible Entity may designate the group of Facilities by location, with qualifications on the group of Facilities that supports reliable operation of the BES, as the Facilities are subject to the criteria for categorization of BES Cyber Systems. Generation Facilities are separately discussed in the Generation section below. In CIP-002-6, these groups of Facilities, systems, and equipment are sometimes designated as BES assets. For example, an identified BES asset may be a named substation, generating plant, or Control Center. Responsible Entities have flexibility in how they group Facilities, systems, and equipment at a location.

In certain cases, a BES Cyber System may be categorized by meeting multiple criteria. In such cases, the Responsible Entity may choose to document all criteria that result in the categorization. This will avoid inadvertent miscategorization when it no longer meets one of the criteria, but still meets another.

It is recommended that each BES Cyber System should be listed by only one Responsible Entity. Where there is joint ownership, it is advisable that the owning Responsible Entities should formally agree on the designated Responsible Entity responsible for compliance with the standards.

### **High Impact Rating**

This category includes those BES Cyber Systems, used by and at Control Centers (and the associated data centers included in the definition of Control Centers), that perform the functional obligations of the Reliability Coordinator (RC), Balancing Authority (BA), Transmission Operator (TOP), or Generator Operator (GOP), as defined under the Tasks heading of the applicable Function and the Relationship with Other Entities heading of the functional entity in the NERC Functional Model, and as scoped by the qualification in Attachment 1, Criteria 1.1, 1.2, 1.3 and 1.4. While those entities that have been registered as the above named functional entities are specifically referenced, it must be noted that there may be agreements where some of the functional obligations of a Transmission Operator may be delegated to a Transmission Owner (TO). In these cases, BES Cyber Systems at these TO Control Centers that perform these functional obligations would be subject to categorization as high impact. The criteria notably specifically emphasize functional obligations, not necessarily the RC, BA, TOP, or GOP facilities. One must note that the definition of Control Center specifically refers to reliability tasks for RCs, BAs, TOPs, and GOPs. A TO BES Cyber System in a TO facility that does not perform or does not have an agreement with a TOP to perform any of these functional tasks does not meet the definition of a Control Center. However, if that BES Cyber System operates any of the facilities that meet criteria in the Medium Impact category, that BES Cyber System would be categorized as a Medium Impact BES Cyber System.

The 3000 MW threshold defined in criterion 1.2 for BA Control Centers provides a sufficient differentiation of the threshold defined for Medium Impact BA Control Centers. An analysis of BA footprints shows that the majority of BAs with significant impact are covered under this criterion.

Additional thresholds as specified in the criteria apply for this category.

#### Medium Impact Rating

No additional evaluation is necessary for BES Cyber Systems that have already been identified as high impact.

#### **Generation**

The criteria in Attachment 1's medium impact category that generally apply to Generation Owner and Operator (GO/GOP) Registered Entities are criteria 2.1, 2.3, 2.6, 2.9, and 2.11. Criterion 2.13 for BA Control Centers is also included here.

Criterion 2.1 designates as medium impact those BES Cyber Systems that impact generation with a net Real Power capability exceeding 1500 MW. The 1500 MW criterion is sourced partly from the Contingency Reserve requirements in NERC standard BAL-002, whose purpose is "to ensure the Balancing Authority is able to utilize its Contingency Reserve to balance resources and demand and return Interconnection frequency within defined limits following a Reportable Disturbance." In particular, it requires that "as a minimum, the Balancing Authority or Reserve Sharing Group shall carry at least enough Contingency Reserve to cover the most severe single contingency." The drafting team used 1500 MW as a number derived from the most significant Contingency Reserves operated in various Bas in all regions.

In the use of net Real Power capability, the drafting team sought to use a value that could be verified through existing requirements as proposed by NERC standard MOD-024 and current development efforts in that area.

By using 1500 MW as a bright-line, the intent of the drafting team was to ensure that BES Cyber Systems with common mode vulnerabilities that could result in the loss of 1500 MW or more of generation at a single plant for a unit or group of units are adequately protected.

The drafting team also used additional time and value parameters to ensure the bright lines and the values used to measure against them were relatively stable over the review period. Hence, where multiple values of net Real Power capability could be used for the Facilities' qualification against these bright lines, the highest value was used.

In Criterion 2.3, the drafting team sought to ensure that BES Cyber Systems for those generation Facilities that have been designated by the Planning Coordinator or Transmission Planner as necessary to avoid BES Adverse Reliability Impacts in the planning horizon of one year or more are categorized as medium impact. In specifying a planning horizon of one year or more, the intent is to ensure that those are units that are identified as a result of a "long term" reliability planning, i.e. that the plans are spanning an operating period of at least 12 months: it does not mean that the operating day for the unit is necessarily beyond one year, but that the period that is being planned for is more than 1 year: it is specifically intended to avoid designating generation that is required to be run to remediate short term emergency reliability issues. These Facilities may be designated as "Reliability Must Run," and this designation is distinct from those generation Facilities designated as "must run" for market stabilization purposes. Because the use of the term "must run" creates some confusion in many areas, the drafting team chose to avoid using this term and instead drafted the requirement in more generic reliability language. In particular, the focus on preventing an Adverse Reliability Impact dictates that these units are designated as must run for reliability purposes beyond the local area. Those units

designated as must run for voltage support in the local area would not generally be given this designation. In cases where there is no designated Planning Coordinator, the Transmission Planner is included as the Registered Entity that performs this designation.

If it is determined through System studies that a unit must run in order to preserve the reliability of the BES, such as due to a Category C3 contingency as defined in TPL 003, then BES Cyber Systems for that unit are categorized as medium impact.

The TPL standards require that, where the studies and plans indicate additional actions, that these studies and plans be communicated by the Planning Coordinator or Transmission Planner in writing to the Regional Entity/RRO. Actions necessary for the implementation of these plans by affected parties (generation owners/operators and Reliability Coordinators or other necessary party) are usually formalized in the form of an agreement and/or contract.

 Criterion 2.6 includes BES Cyber Systems for those Generation Facilities that have been identified as critical to the derivation of IROLs and their associated contingencies, as specified by FAC-014-2, Establish and Communicate System Operating Limits, R5.1.1 and R5.1.3.

IROLs may be based on dynamic System phenomena such as instability or voltage collapse. Derivation of these IROLs and their associated contingencies often considers the effect of generation inertia and AVR response.

- Criterion 2.9 categorizes BES Cyber Systems for Remedial Action Schemes as medium impact. Remedial Action Schemes may be implemented to prevent disturbances that would result in exceeding IROLs if they do not provide the function required at the time it is required or if it operates outside of the parameters it was designed for. Generation Owners and Generator Operators which own BES Cyber Systems for such Systems and schemes designate them as medium impact.
- Criterion 2.11 categorizes as medium impact BES Cyber Systems used by and at Control Centers that perform the functional obligations of the Generator Operator for an aggregate generation of 1500 MW or higher in a single interconnection, and that have not already been included in Part 1.
- Criterion 2.13 categorizes as medium impact those BA Control Centers that "control" 1500 MW of generation or more in a single interconnection and that have not already been included in Part 1. The 1500 MW threshold is consistent with the impact level and rationale specified for Criterion 2.1.

#### **Transmission**

The SDT uses the phrases "Transmission Facilities at a single station or substation" and "Transmission stations or substations" to recognize the existence of both stations and substations. Many entities in industry consider a substation to be a location with physical borders (i.e. fence, wall, etc.) that contains at least an autotransformer. Locations also exist that do not contain autotransformers, and many entities in industry refer to those locations as stations (or switchyards). Therefore, the SDT chose to use both "station" and "substation" to refer to the locations where groups of Transmission Facilities exist.

- Criteria 2.2, 2.4 through 2.10, and 2.12 in Attachment 1 are the criteria that are applicable to Transmission Owners and Operators. In many of the criteria, the impact threshold is defined as the capability of the failure or compromise of a System to result in exceeding one or more Interconnection Reliability Operating Limits (IROLs). Criterion 2.2 includes BES Cyber Systems for those Facilities in Transmission Systems that provide reactive resources to enhance and preserve the reliability of the BES. The nameplate value is used here because there is no NERC requirement to verify actual capability of these Facilities. The value of 1000 MVARs used in this criterion is a value deemed reasonable for the purpose of determining criticality.
- Criterion 2.4 includes BES Cyber Systems for any Transmission Facility at a substation operated at 500 kV or higher. While the drafting team felt that Facilities operated at 500 kV or higher did not require any further qualification for their role as components of the backbone on the Interconnected BES, Facilities in the lower EHV range should have additional qualifying criteria for inclusion in the medium impact category.

It must be noted that if the collector bus for a generation plant (i.e. the plant is smaller in aggregate than the threshold set for generation in Criterion 2.1) is operated at 500kV, the collector bus should be considered a Generation Interconnection Facility, and not a Transmission Facility, according to the "Final Report from the Ad Hoc Group for Generation Requirements at the Transmission Interface." This collector bus would not be a facility for a medium impact BES Cyber System because it does not significantly affect the 500kV Transmission grid; it only affects a plant which is below the generation threshold.

- Criterion 2.5 includes BES Cyber Systems for facilities at the lower end of BES Transmission with qualifications for inclusion if they are deemed highly likely to have significant impact on the BES. While the criterion has been specified as part of the rationale for requiring protection for significant impact on the BES, the drafting team included, in this criterion, additional qualifications that would ensure the required level of impact to the BES. The drafting team:
  - Excluded radial facilities that would only provide support for single generation facilities.
  - Specified interconnection to at least three transmission stations or substations to ensure that the level of impact would be appropriate.

The total aggregated weighted value of 3,000 was derived from weighted values related to three connected 345 kV lines and five connected 230 kV lines at a transmission station or substation. The total aggregated weighted value is used to account for the true impact to the BES, irrespective of line kV rating and mix of multiple kV rated lines.

Additionally, in Attachment 1 of NERC's "<u>Integrated Risk Assessment Approach</u> <u>Refinement to Severity Risk Index</u>" document, the report used an average MVA line loading based on kV rating:

- 230 kV -> 700 MVA
- 345 kV -> 1,300 MVA
- 500 kV -> 2,000 MVA
- 765 kV -> 3,000 MVA

In the terms of applicable lines and connecting "other Transmission stations or substations" determinations, the following should be considered:

- For autotransformers in a station, Responsible Entities have flexibility in determining whether the groups of Facilities are considered a single substation or station location or multiple substations or stations. In most cases, Responsible Entities would probably consider them as Facilities at a single substation or station unless geographically dispersed. In these cases of these transformers being within the "fence" of the substation or station, autotransformers may not count as separate connections to other stations. The use of common BES Cyber Systems may negate any rationale for any consideration otherwise. In the case of autotransformers that are geographically dispersed from a station location, the calculation would take into account the connections in and out of each station or substation location.
- Multiple point (or multiple tap) lines are considered to contribute a single weight value per line and affect the number of connections to other stations. Therefore, a single 230 kV multiple point line between three Transmission stations or substations would contribute an aggregated weighted value of 700 and connect Transmission Facilities at a single station or substation to two other Transmission stations or substations.
- Multiple lines between two Transmission stations or substations are considered to contribute multiple weight values per line, but these multiple lines between the two stations only connect one station to one other station. Therefore, two 345 kV lines between two Transmission stations or substations would contribute an aggregated weighted value of 2600 and connect Transmission Facilities at a single station or substation to one other Transmission station or substation.

Criterion 2.5's qualification for Transmission Facilities at a Transmission station or substation is based on 2 distinct conditions.

1. The first condition is that Transmission Facilities at a single station or substation where that station or substation connect, at voltage levels of 200 kV or higher to three (3) other stations or substations, to three other stations or substations. This qualification is meant to ensure that connections that operate at voltages of 500 kV or higher are included in the count of connections to other stations or substations as well.

2. The second qualification is that the aggregate value of all lines entering or leaving the station or substation must exceed 3000. This qualification does not include the consideration of lines operating at lower than 200 kV, or 500 kV or higher, the latter already qualifying as medium impact under criterion 2.4.: there is no value to be assigned to lines at voltages of less than 200 kV or 500 kV or higher in the table of values for the contribution to the aggregate value of 3000.

The Transmission Facilities at the station or substation must meet both qualifications to be considered as qualified under criterion 2.5.

- Criterion 2.6 include BES Cyber Systems for those Transmission Facilities that have been identified as critical to the derivation of IROLs and their associated contingencies, as specified by FAC 014-2, Establish and Communicate System Operating Limits, R5.1.1 and R5.1.3.
- Criterion 2.7 is sourced from the NUC 001 NERC standard, Requirement R9.2.2, for the support of Nuclear Facilities. NUC 001 ensures that reliability of NPIR's are ensured through adequate coordination between the Nuclear Generator Owner/Operator and its Transmission provider "for the purpose of ensuring nuclear plant safe operation and shutdown." In particular, there are specific requirements to coordinate physical and cyber security protection of these interfaces.
- Criterion 2.8 designates as medium impact those BES Cyber Systems that impact Transmission Facilities necessary to directly support generation that meet the criteria in Criteria 2.1 (generation Facilities with output greater than 1500 MW) and 2.3 (generation Facilities generally designated as "must run" for wide area reliability in the planning horizon). The Responsible Entity can request a formal statement from the Generation owner as to the qualification of generation Facilities connected to their Transmission systems.
- Criterion 2.9 designates as medium impact those BES Cyber Systems for those Remedial Action Schemes (RAS), or automated switching Systems installed to ensure BES operation within IROLs. The degradation, compromise or unavailability of these BES Cyber Systems would result in exceeding IROLs if they fail to operate as designed. By the definition of IROL, the loss or compromise of any of these have Wide Area impacts.
- Criterion 2.10 designates as medium impact those BES Cyber Systems for Systems or Elements that perform automatic Load shedding, without human operator initiation, of 300 MW or more. The SDT spent considerable time discussing the wording of Criterion 2.10, and chose the term "Each" to represent that the criterion applied to a discrete System or Facility. In the drafting of this criterion, the drafting team sought to include only those Systems that did not require human operator initiation, and targeted in particular those underfrequency load shedding (UFLS) Facilities and systems and undervoltage load shedding (UVLS) systems and Elements that would be subject to a regional Load shedding requirement to prevent Adverse Reliability Impact. These include automated UFLS systems or UVLS systems that are capable of Load shedding 300 MW or more. It should be noted

that those qualifying systems which require a human operator to arm the system, but once armed, trigger automatically, are still to be considered as not requiring human operator initiation and should be designated as medium impact. The 300 MW threshold has been defined as the aggregate of the highest MW Load value, as defined by the applicable regional Load Shedding standards, for the preceding 12 months to account for seasonal fluctuations.

This particular threshold (300 MW) was provided in CIP, Version 1. The SDT believes that the threshold should be lower than the 1500MW generation requirement since it is specifically addressing UVLS and UFLS, which are last ditch efforts to save the Bulk Electric System and hence requires a lower threshold. A review of UFLS tolerances defined within regional reliability standards for UFLS program requirements to date indicates that the historical value of 300 MW represents an adequate and reasonable threshold value for allowable UFLS operational tolerances.

In ERCOT, the Load acting as a Resource ("LaaR") Demand Response Program is not part of the regional load shedding program, but an ancillary services market. In general, similar demand response programs that are not part of the NERC or regional reliability Load shedding programs, but are offered as components of an ancillary services market do not qualify under this criterion.

The language used in section 4 for UVLS and UFLS and in criterion 2.10 of Attachment 1 is designed to be consistent with requirements set in the PRC standards for UFLS and UVLS.

 Criterion 2.12 categorizes medium impact BES Cyber Systems associated with Control Centers and backup Control Centers, including associated data centers, that monitor and control BES Transmission Lines with an aggregate weighted value of 6000 or higher, and that have not already been included in Part 1. The drafting team included additional qualifications in this criterion that would ensure the required level of impact to the BES is defined and a risk threshold associated to establish a floor for applicable medium impact BES Cyber Systems.

The total aggregated weighted value is used to account for the impact to the BES. The 6000 aggregate weighted value threshold defined in criterion 2.12 provides a sufficient differentiation for medium and low impact BES Cyber Systems associated with Control Centers that monitor and control BES Transmission Lines. SDT analysis of Transmission Control Centers validated that those facilities that may have significant impact are categorized at an appropriate level commensurate with the associated risk.

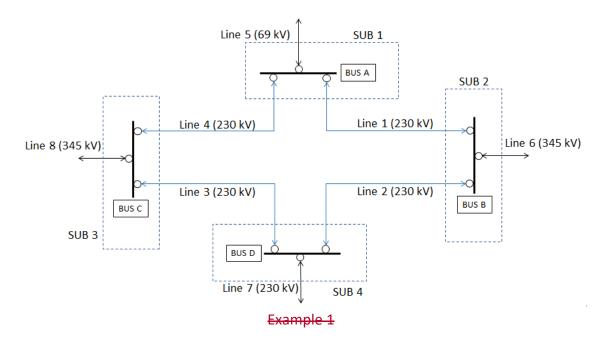
In the terms of applicable BES Transmission Lines, the following should be considered:

 All BES Transmission Lines that are energized at voltages between 100 kV and 499 kV and are monitored and controlled by a Control Center, including associated data center(s).

- All BES Transmission Lines, including those that connect to neighboring entities, that are monitored and controlled by the Responsible Entity's Control Center, including associated data center(s).
- Multiple point (or multiple tap) lines are considered to contribute a single weight value per line. For example, a single 230 kV multiple point line between three Transmission stations or substations would contribute an aggregated weighted value of 700 and connect Transmission Facilities at a single station or substation to two other Transmission stations or substations.
- Multiple lines between two Transmission stations or substations are considered to contribute multiple weight values per line, but these multiple lines between the two stations only connect one station to one other station. For example, two 345 kV lines between two Transmission stations or substations would contribute an aggregated weighted value of 2600 and connect Transmission Facilities at a single station or substation to one other Transmission station.

### Criterion 2.12 Examples:

In example 1 below, BES Cyber System(s) are associated with a Control Center that monitors and controls eight BES Transmission Lines. In order to calculate the Control Center's aggregate weighted value, the Responsible Entity should reference the table located in Criterion 2.12 and sum the weighted values for each BES Transmission Line.



The weighted value for each BES Transmission Line is detailed in the following table by voltage classification. The calculation of the weighted values is demonstrated below and equates to an aggregate weighted value of 6100, which is above the minimum threshold for the medium impact rating required in Criterion 2.12. In accordance with Criterion 2.12, the BES Cyber System(s) associated with the Control Center should be categorized as medium impact BES Cyber System(s).

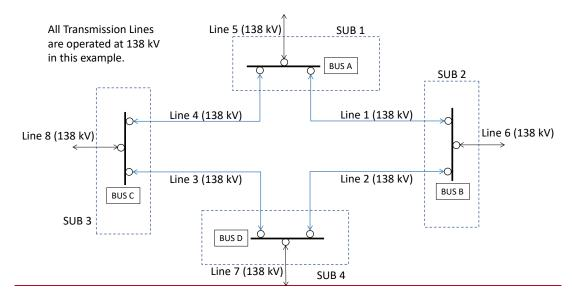
Draft 1 of CIP-002-7 January 2021

| Voltage Value of a<br>Line                                 | <del>Weight Value per</del><br><del>Line</del> | Applicable Lines                          | <del>Weighted</del><br><del>Value</del> |
|--|--|---|---|
| <del>less than 100 kV</del><br><del>(not applicable)</del> | <del>(not applicable)</del>                    | Line 5                                    | <del>N/A</del>                          |
| <del>100 kV to 199 kV</del>                                | <del>250</del>                                 | None                                      | θ                                       |
| <del>200 kV to 299 kV</del>                                | 700  | Line 1, Line 2, Line 3,<br>Line 4, Line 7 | <del>3500</del>                         |
| <del>300 kV to 499 kV</del>                                | <del>1300</del>                                | Line 6, Line 8                            | <del>2600</del>                         |
| 500 kV and above   | θ  | None                                      | θ                                       |

#### **Calculation**

700+700+700+700+1300+1300 = 6100

In the additional example below, BES Cyber System(s) are associated with a Control Center that monitors and controls eight BES Transmission Lines. In order to calculate the Control Center's aggregate weighted value, the Responsible Entity should reference the table located in Criterion 2.12 and sum the weighted values for each BES Transmission Line.



Draft 1 of CIP-002-7 January 2021

# Example 2

The weighted value for each BES Transmission Line is detailed in the following table by voltage classification. The calculation of the weighted values is demonstrated below and equates to an aggregate weighted value of 2000, which is below the minimum threshold for a medium impact rating required in Criterion 2.12. The BES Cyber System(s) associated with the Control Center in this example should be categorized as a low impact BES Cyber System(s) pursuant to Criterion 3.1.

| <del>Voltage Value of a</del><br><del>Line</del>           | <del>Weight Value per</del><br><del>Line</del> | Applicable Lines   | <del>Weighted</del><br><del>Value</del> |
|--|--|--|---|
| <del>less than 100 kV</del><br><del>(not applicable)</del> | <del>(not applicable)</del>                    | None   | N/A                                     |
| <del>100 kV to 199 kV</del>                                | <del>250</del>                                 | Line 1, Line 2, Line 3,<br>Line 4, Line 5, Line 6,<br>Line 7, Line 8 | <del>2000</del>                         |
| <del>200 kV to 299 kV</del>                                | 700  | None   | θ                                       |
| <del>300 kV to 499 kV</del>                                | <del>1300</del>                                | None   | θ                                       |
| 500 kV and above   | θ  | None   | θ                                       |

# **Calculation**

250+250+250+250+250+250+250+250-2000

 Criterion 2.13 categorizes as Medium Impact those BA Control Centers that "control" 1500 MW of generation or more in a single Interconnection. The 1500 MW threshold is consistent with the impact level and rationale specified for Criterion 2.1.

#### Low Impact Rating

No additional evaluation is necessary for BES Cyber Systems that have already been identified as high or medium impact. All BES Cyber Systems for Facilities not included in Attachment 1— Impact Rating Criteria, Section 1 or Section 2, and listed in Section 3 default to low impact. Note that low impact BES Cyber Systems do not require discrete identification, only identification of the asset containing the low impact BES Cyber System(s).

# **Restoration Facilities**

 Several discussions on the CIP Version 5 standards suggest entities owning Blackstart Resources and Cranking Paths might elect to remove those services to avoid higher compliance costs. For example, one Reliability Coordinator reported a 25% reduction of Blackstart Resources as a result of the Version 1 language, and there could be more entities that make this choice under Version 5.

In response, the CIP Version 5 drafting team sought informal input from NERC's Operating and Planning Committees. The committees indicate there has already been a reduction in Blackstart Resources because of increased CIP compliance costs, environmental rules, and other risks; continued inclusion within Version 5 at a category that would very significantly increase compliance costs can result in further reduction of a vulnerable pool.

The drafting team moved from the categorization of restoration assets such as Blackstart Resources and Cranking Paths as medium impact (as was the case in earlier drafts) to categorization of these assets as low impact as a result of these considerations. This will not relieve asset owners of all responsibilities, as would have been the case in CIP-002, Versions 1-4 (since only Cyber Assets with routable connectivity which are essential to restoration assets are included in those versions). Under the low impact categorization, those assets will be protected in the areas of cyber security awareness, physical access control, and electronic access control, and they will have obligations regarding incident response. This represents a net gain to bulk power system reliability, however, since many of those assets do not meet criteria for inclusion under Versions 1-4.

Weighing the risks to overall BES reliability, the drafting team determined that this recategorization represents the option that would be the least detrimental to restoration function and, thus, overall BES reliability. Removing Blackstart Resources and Cranking Paths from medium impact promotes overall reliability, as the likely alternative is fewer Blackstart Resources supporting timely restoration when needed.

BES Cyber Systems for generation resources that have been designated as Blackstart Resources in the Transmission Operator's restoration plan default to low impact. NERC Standard EOP-005-2 requires the Transmission Operator to have a Restoration Plan and to list its Blackstart Resources in its plan, as well as requirements to test these Resources. This criterion designates only those generation Blackstart Resources that have been designated as such in the Transmission Operator's restoration plan. The glossary term Blackstart Capability Plan has been retired.

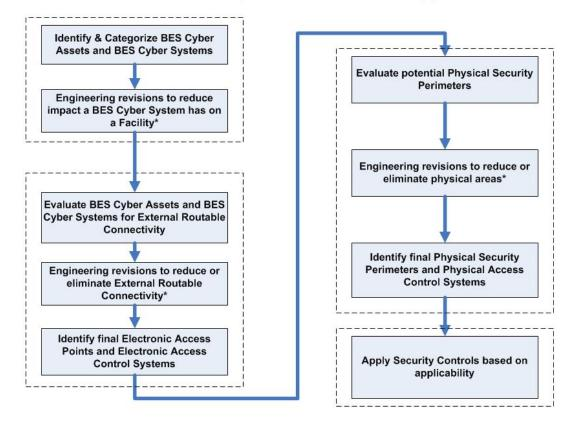
Regarding concerns of communication to BES Asset Owners and Operators of their role in the Restoration Plan, Transmission Operators are required in NERC Standard EOP-005-2 to "provide the entities identified in its approved restoration plan with a description of any changes to their roles and specific tasks prior to the implementation date of the plan."

 BES Cyber Systems for Facilities and Elements comprising the Cranking Paths and meeting the initial switching requirements from the Blackstart Resource to the first Interconnection point of the generation unit(s) to be started, as identified in the Transmission Operator's restoration plan, default to the category of low impact: however, these systems are explicitly called out to ensure consideration for inclusion in the scope of the version 5 CIP standards. This requirement for inclusion in the scope is sourced from requirements in NERC standard EOP 005-2, which requires the Transmission Operator to include in its Restoration Plan the Cranking Paths and initial switching requirements from the Blackstart Resource and the unit(s) to be started.

Distribution Providers may note that they may have BES Cyber Systems that must be scoped in if they have Elements listed in the Transmission Operator's Restoration Plan that are components of the Cranking Path.

### Use Case: CIP Process Flow

The following CIP use case process flow for a generator Operator/Owner was provided by a participant in the development of the Version 5 standards and is provided here as an example of a process used to identify and categorize BES Cyber Systems and BES Cyber Assets; review, develop, and implement strategies to mitigate overall risks; and apply applicable security controls.



# **Overview (Generation Facility)**

\* - Engineering revisions will need to be reviewed for cost justification, operational/safety requirements, support requirements, and technical limitations.

# **Rationale**

During development of this standard, text boxes were embedded within the standard to explain the rationale for various parts of the standard. Upon BOT approval, the text from the rationale text boxes was moved to this section.

# **Rationale for R1:**

BES Cyber Systems at each site location have varying impact on the reliable operation of the Bulk Electric System. Attachment 1 provides a set of "bright line" criteria that the Responsible Entity must use to identify these BES Cyber Systems in accordance with the impact on the BES. BES Cyber Systems must be identified and categorized according to their impact so that the appropriate measures can be applied, commensurate with their impact. These impact categories will be the basis for the application of appropriate requirements in CIP-003-CIP-011.

# Rationale for R2:

The lists required by Requirement R1 are reviewed on a periodic basis to ensure that all BES Cyber Systems required to be categorized have been properly identified and categorized. The miscategorization or non-categorization of a BES Cyber System can lead to the application of inadequate or non-existent cyber security controls that can lead to compromise or misuse that can affect the real-time operation of the BES. The CIP Senior Manager's approval ensures proper oversight of the process by the appropriate Responsible Entity personnel. **Appendix** 

# Requirement Number and Text of Requirement

# CIP-002-5.1, Requirement R1

R1. Each Responsible Entity shall implement a process that considers each of the following assets for purposes of parts 1.1 through 1.3:

- i. Control Centers and backup Control Centers;
- ii. Transmission stations and substations;
- iii. Generation resources;
- iv. Systems and facilities critical to system restoration, including Blackstart Resources and Cranking Paths and initial switching requirements;
- v. Special Protection Systems that support the reliable operation of the Bulk Electric System; and
- vi. For Distribution Providers, Protection Systems specified in Applicability section 4.2.1 above.
- 1.1. Identify each of the high impact BES Cyber Systems according to Attachment 1, Section 1, if any, at each asset;
- 1.2. Identify each of the medium impact BES Cyber Systems according to Attachment 1, Section 2, if any, at each asset; and

**1.3.** Identify each asset that contains a low impact BES Cyber System according to Attachment 1, Section 3, if any (a discrete list of low impact BES Cyber Systems is not required).

Attachment 1, Criterion 2.1

2. Medium Impact Rating (M)

Each BES Cyber System, not included in Section 1 above, associated with any of the following:

2.1 Commissioned generation, by each group of generating units at a single plant location, with an aggregate highest rated net Real Power capability of the preceding 12 calendar months equal to or exceeding 1500 MW in a single Interconnection. For each group of generating units, the only BES Cyber Systems that meet this criterion are those shared BES Cyber Systems that could, within 15 minutes, adversely impact the reliable operation of any combination of units that in aggregate equal or exceed 1500 MW in a single Interconnection.

# **Questions**

Energy Sector Security Consortium, Inc. (EnergySec) submitted a Request for Interpretation (RFI) seeking clarification of Criterion 2.1 of Attachment 1 in Reliability Standard CIP 002 5.1 regarding the use of the phrase "shared BES Cyber Systems."

The Interpretation Drafting Team identified the following questions in the RFI:

- Whether the phrase "shared BES Cyber Systems" means that the evaluation for Criterion
  2.1 shall be performed individually for each discrete BES Cyber System at a single plant
  location, or collectively for groups of BES Cyber Systems?
- 2. Whether the phrase "shared BES Cyber Systems" refers to discrete BES Cyber Systems that are shared by multiple units, or groups of BES Cyber Systems that could collectively impact multiple units?
- 3. If the phrase applies collectively to groups of BES Cyber Systems, what criteria should be used to determine which BES Cyber Systems should be grouped for collective evaluation?

# Responses

Question 1: Whether the phrase "shared BES Cyber Systems," means that the evaluation for Criterion 2.1 shall be performed individually for each discrete BES Cyber System at a single plant location, or collectively for groups of BES Cyber Systems?

The evaluation as to whether a BES Cyber System is shared should be performed individually for each discrete BES Cyber System. In the standard language of CIP-002-5.1, there is no reference to or obligation to group BES Cyber Systems. Requirement R1, part 1.2 states "Identify *each* of

the medium impact BES Cyber Systems according to Attachment 1, Section 2…" Further, the preamble of Section 2 of CIP 002-5.1 Attachment 1 states "*Each BES Cyber System*…associated with any of the following [criteria]." (emphasis added)

Additionally, the Background section of CIP-002-5.1 states that "[i]t is left up to the Responsible Entity to determine the level of granularity at which to identify a BES Cyber System within the qualifications in the definition of BES Cyber System." The Background section also provides:

The Responsible Entity should take into consideration the operational environment and scope of management when defining the BES Cyber System boundary in order to maximize efficiency in secure operations. Defining the boundary too tightly may result in redundant paperwork and authorizations, while defining the boundary too broadly could make the secure operation of the BES Cyber System difficult to monitor and assess.

Question 2: Whether the phrase "shared BES Cyber Systems" refers to discrete BES Cyber Systems that are shared by multiple units, or groups of BES Cyber Systems that could collectively impact multiple units?

The phrase "shared BES Cyber Systems" refers to discrete BES Cyber Systems that are shared by multiple generation units.

The use of the term "shared" is also clarified in the NERC Frequently Asked Questions (FAQ) document issued by NERC Compliance to support implementation of the CIP Reliability Standards. FAQ #49 provides:

Shared BES Cyber Systems are those that are associated with any combination of units in a single Interconnection, as referenced in CIP-002-5.1, Attachment 1, impact rating criteria 2.1 and 2.2. For criterion 2.1 "BES Cyber Systems that could, within 15 minutes, adversely impact the reliable operation of any combination of units that in aggregate equal or exceed 1500 MW in a single Interconnection." For criterion 2.2: "BES Cyber Systems that could, within 15 minutes, adversely impact the reliable operation of any combination of resources that in aggregate equal or exceed 1000 MVAR. Also refer to the Lesson Learned for CIP 002 5.1 Requirement R1: **Impact Rating of Generation Resource Shared BES Cyber Systems** for further information and examples.

Question 3: If the phrase applies collectively to groups of BES Cyber Systems, what criteria should be used to determine which BES Cyber Systems should be grouped for collective evaluation?

The phrase applies to each discrete BES Cyber System.