

Winter Preparation for Severe Weather Events

October 2, 2013

Jule Tate, Manager of Event Analysis

Elliott Nethercutt, Senior Technical Analyst Reliability Assessment

Jerimiah McClary, Manager of Training and Education

James Merlo, Director Event Analysis, Training and Human Performance













 Provide the industry with reports and training materials in preparation for the upcoming winter weather forecasts and entity cold weather preparedness.



- Overview of Southwest Cold Weather Event of February 1-5, 2011
- Assessment of Previous Severe Winter Weather
- Reliability Guideline Presentation
- NERC Winter Reliability Assessment Preview 2013-14
- Risk Assessment
- Cold Weather Training Module
- Questions and Answers



Background

- The southwest region of the United States experienced unusually cold and windy weather during the first week of February 2011.
- Lows during this period were below freezing temperatures for five consecutive mornings.
- In addition, sustained high winds of over 20 mph produced severe wind chill factors.



Impacts

- Increased Energy Demand
 - New winter peak demand were set for many registered entities.
- Generation losses due to frozen equipment and fuel issues
 - o 225 units tripped, de-rated or failed to start
 - Except for nuclear facilities, all power plant types including coal/lignite, simple cycle gas, combined cycle gas and wind resources experienced problems
- 1.3 million customers lost power




Generation Preparation

- Many generators failed to adequately prepare for the 2011 winter storm, including the following:
 - Heat traces failed or not adequate
 - Wind breaks missing or not adequate
 - Insulation removed, damaged, not adequate
 - Instrument cabinet heating elements failed or not adequate
 - Freeze protection equipment not on hand



Corroded Freeze Protection Panel




Inspect and maintain heat tracing equipment on all generating units.



Wind Break Design



Plan to erect adequate wind breaks and enclosures, where needed.





Inadequate Insulation



Inspect and maintain thermal insulation on all units.



RELIABILITY CORPORATION

Instrument cabinets



No heat lamp in instrument cabinet.



Precedence

- Prior severe cold weather in the same geographical region in 1989, 2003, 2006, 2008, and 2010.
- Impacts to generation were the same.
- Finding, Recommendations, and Lessons Learned are similar
- Limited institutionalization of the recommendations and lessons.



Follow-up Activities

- 13 lessons learned (LL) published
- Assessment of Previous Severe Winter Weather Reports 1983-2011
- Reliability Guideline on "Generating Unit Winter Weather Readiness Current Industry Practices."
- Training package from the Winter Weather Operations LL
- Annual webinars on winter weather preparation



- Overview of Southwest Cold Weather Event of February 1-5, 2011
- Assessment of Previous Severe Winter Weather
- Reliability Guideline
- NERC Winter Reliability Assessment Preview 2013-14
- Risk Assessment
- Cold Weather Training Module
- Questions and Answers



Purpose

 This report provides a review and comparison of the previous events with the February 2011 cold weather event.

Conclusion

 Of the 11 cold weather incidents documented in the last 30 years (1983-2013), three cold weather events were comparable in size and scope to the February 2011 event.



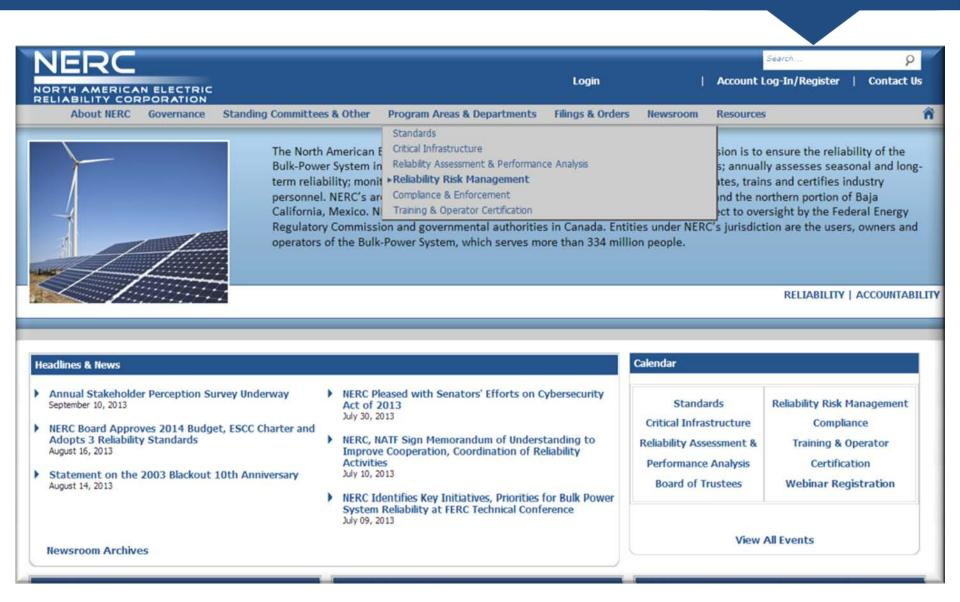
Background

- Prior severe cold weather, in the same geographical region and magnitude, was cited in the report on the Southwest Cold Weather Event.
- The NERC Operating Committee (OC) requested the Event Analysis Subcommittee (EAS) to conduct a comprehensive review of the event reports.
- The subordinate Trends Working Group (TWG) developed an Assessment of Previous Severe Winter Weather Reports 1983-2011

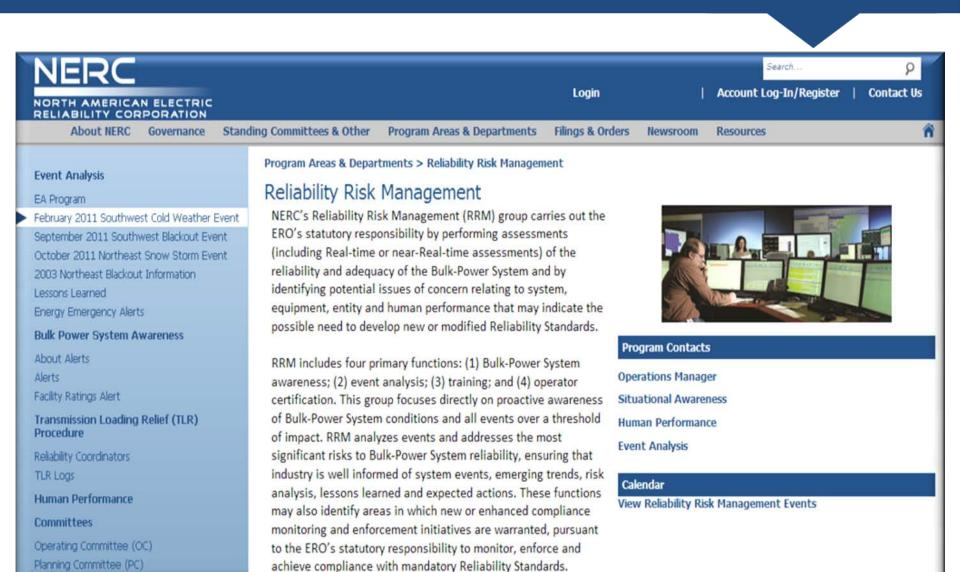


- Posted on NERC website on July 9, 2013.
 - Eight prior severe cold weather Event Reports
 - NERC Event Analysis Cause Codes of Southwest Cold Weather Event of February 1-5, 2011 (some examples of contributing causes below)
 - The designs and other documentation for equipment were incomplete.
 - Industry or in-house experience relating to a current problem that existed prior to the event, but was not assimilated by the organization.
 - A process for supplying personnel with appropriate materials or tools did not exist.
 - Management's methods for monitoring the success of initiatives were ineffective in identifying shortcomings in the implementation.
 - All essential components were not included in the required inspection.
 - Management direction created insufficient awareness of the impact of actions on reliability

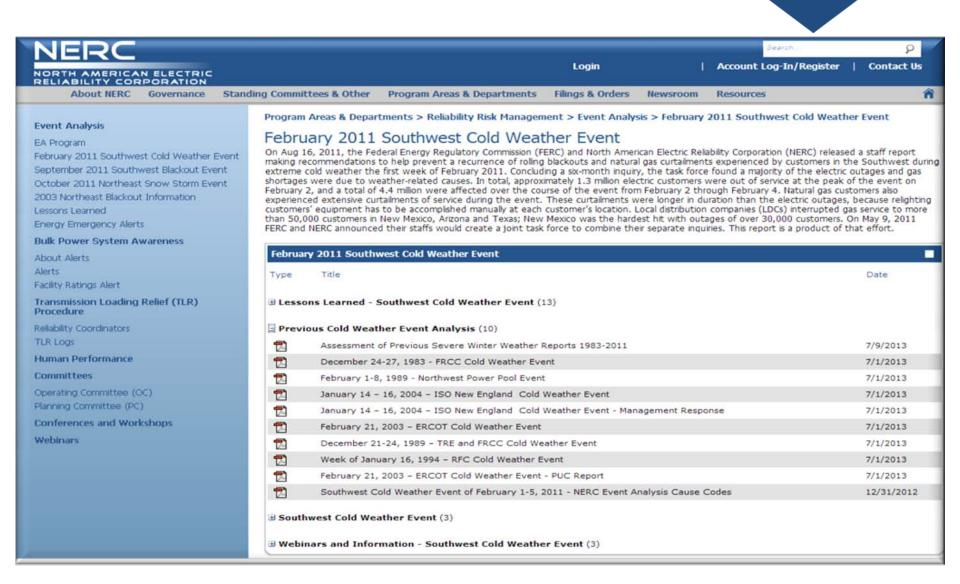




















Previous Cold Weather Event Analysis



- Overview of Southwest Cold Weather Event of February 1-5, 2011
- Assessment of Previous Severe Winter Weather
- Reliability Guideline
- NERC Winter Reliability Assessment Preview 2013-14
- Risk Assessment
- Cold Weather Training Module
- Questions and Answers



Purpose

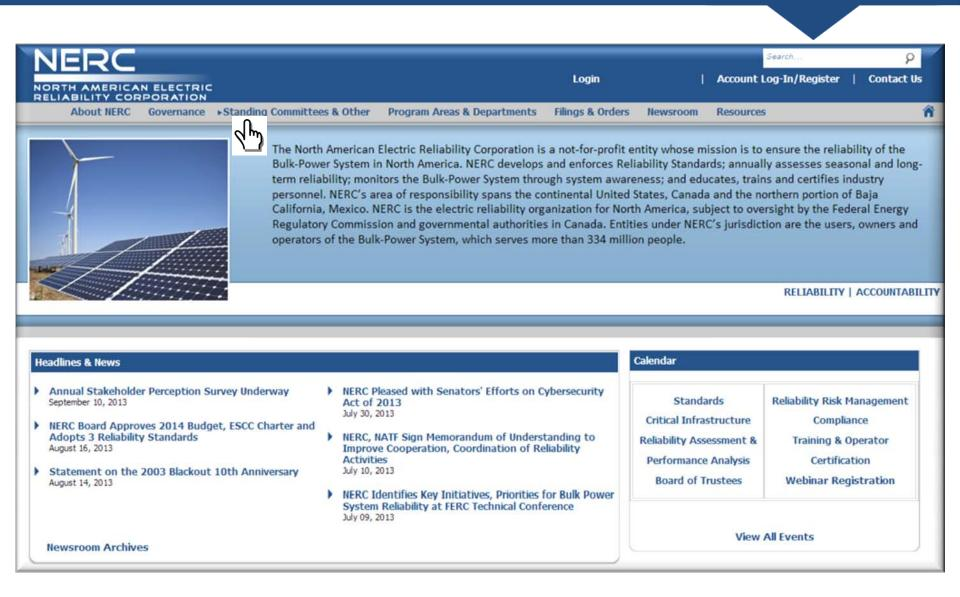
- Provides general concepts that may be considered when developing a winter weather readiness program
- Shares current winter weather readiness practices and procedures from across the industry
- To be applied as appropriate based on geographic location, technology and plant configuration



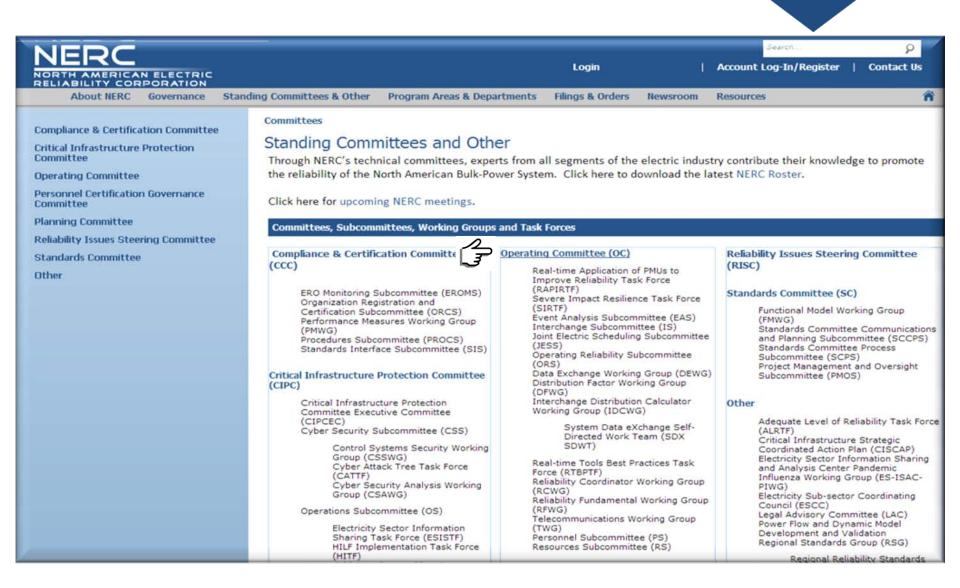
Background

- The Reliability Issues Steering Committee (RISC) recommended the OC develop a guideline that assists entities in preparing for cold weather.
- The OC formed a drafting team to develop a "Winter Preparation Reliability Guideline"
- "Draft" Guideline was presented to the OC on November 20, 2012.
- Latest version approved by the OC on March 5, 2013

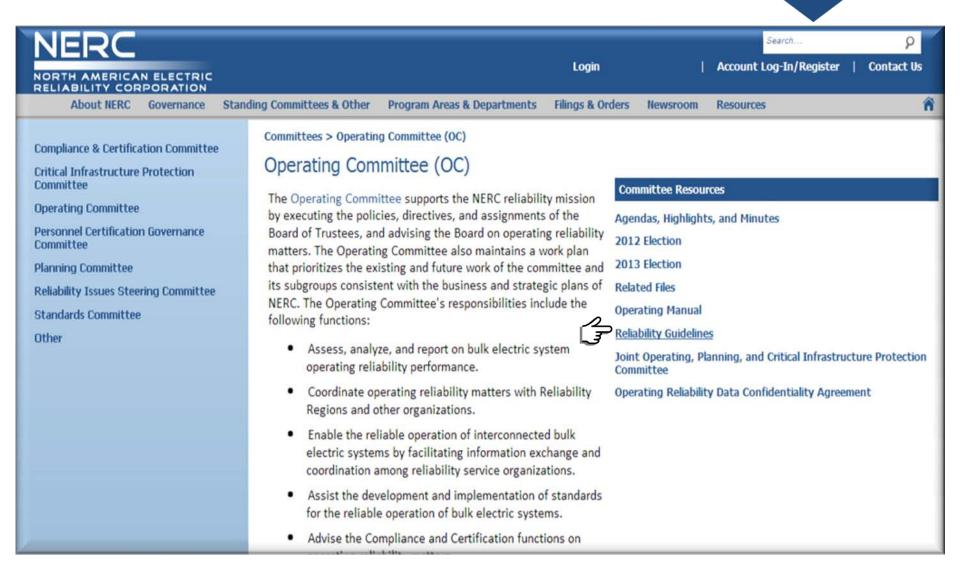




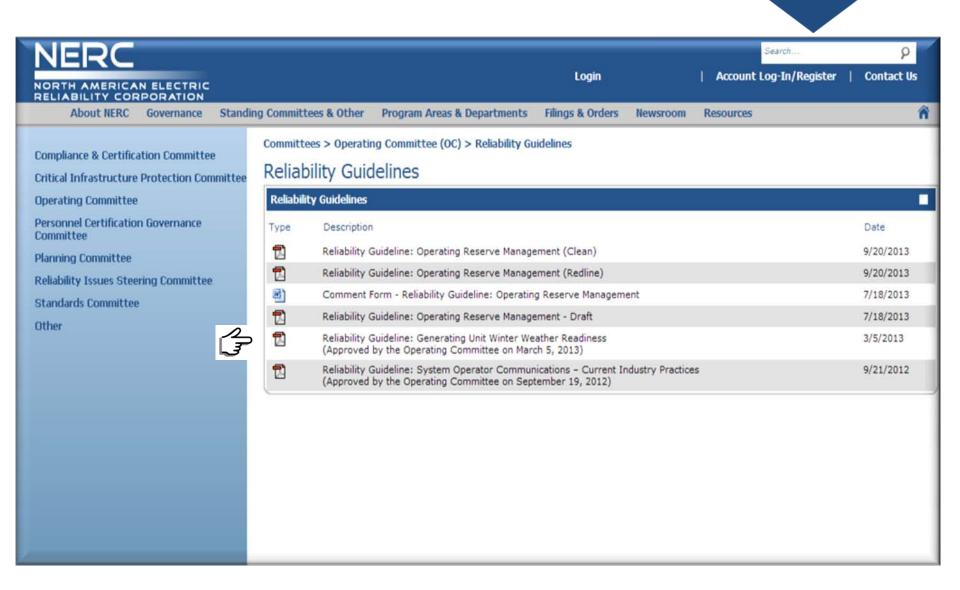
















NERC NORTH AMERICAN ELECTRIC RELIABILITY CORPORATION

Reliability Guideline

Generating Unit Winter Weather Readiness – Current Industry Practices

Preamble:

It is in the public interest for NERC to develop guidelines that are useful for maintaining or enhancing the reliability of the bulk power system (BPS). Reliability Guidelines provide suggested guidance on a particular topic for use by BPS users, owners, and operators according to each entity's circumstances. Reliability Guidelines are not to be used to provide binding norms, establish mandatory reliability standards, or create parameters by which compliance to standards is monitored or enforced.

Purpose:

This Reliability Guideline is applicable to electricity sector organizations responsible for the operation of the BPS. Although this guideline was developed as a result of an unusual cold weather event in an area not normally exposed to freezing temperatures, it provides a general framework for developing an effective winter weather readiness program for generating units throughout North America. The focus is on maintaining individual unit reliability and preventing future cold weather related events. This document is a collection of industry practices compiled by the NERC Operating Committee (OC). While the incorporation of these practices is strictly voluntary, developing a winter weather readiness program using these practices is highly encouraged to promote and achieve the highest levels of reliability for these high impact weather events.

Assumptions:

A. Each BPS generation owner and operator is responsible and accountable for maintaining generating unit reliability. Reliability Guideline: Generating Unit Winter Weather Readiness




- Overview of Southwest Cold Weather Event of February 1-5, 2011
- Assessment of Previous Severe Winter Weather
- Reliability Guideline
- NERC Winter Reliability Assessment Preview 2013-14
- Risk Assessment
- Cold Weather Training Module
- Questions and Answers



2013-2014 Winter Reliability Assessment – Overview

- Data and information collected by NERC Assessment Areas.
 - Resource adequacy
 - Seasonal reliability issues
 - Trends, best practices, and general information sharing between assessment areas and industry
- Expected release: November 21, 2013

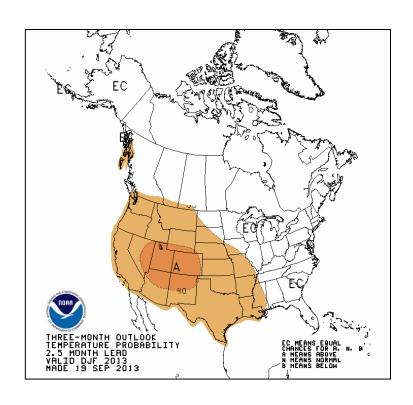


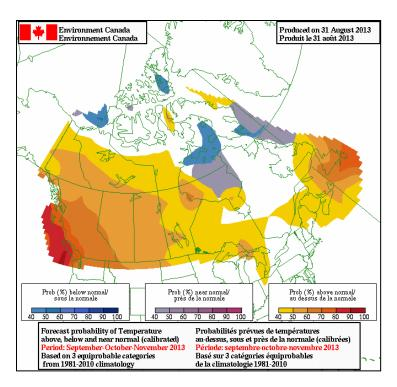




2013-2014 Winter Reliability Assessment – Weather Forecasts

- NOAA Winter Outlook
- Natural Resources Canada and Environment Canada







2013-2014 Winter Reliability Assessment - Reserve Margins

- Consistent approach to examine forecasted peak load and resources expected to be available during peak.
- Reserves can address higher than anticipated forced outages caused by infrequent but severe weather events, but are only effective if:
 - Units are adequately maintained;
 - There is access to fuel (dual-fuel units);
 - Units are tested for switching capability.
- For summer-peaking areas, increased maintenance outages performed during the winter season.



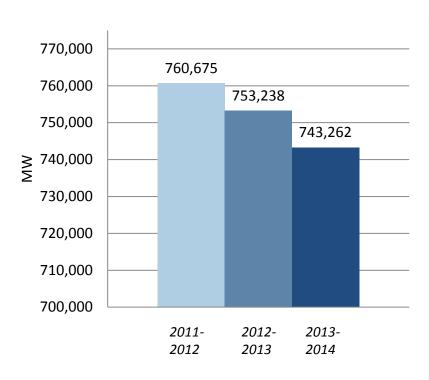
2013-2014 Winter Reliability Assessment – Gas-Electric Dependencies

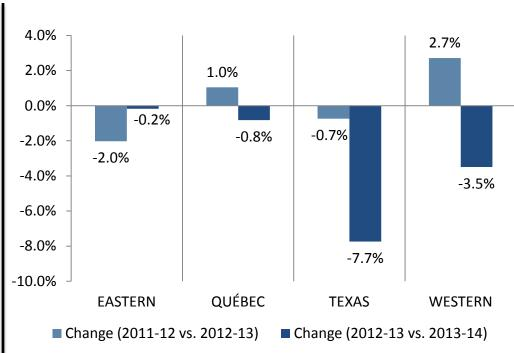
- Fuel supply and deliverability issues heightened during the winter.
- ISO-NE Winter Reliability Solutions (2013-14):
 - Key fuel availability enhancements
 - Serves as a bridge to promote market solutions
- Other initiatives underway in ISO-NE:
 - Increased monitoring of gas pipelines
 - Direct communication with pipeline operators
 - Daily Communication between control room staff and all dual-fuel generators
 - System Operations to conduct monthly fuel surveys



2013-2014 Winter Reliability Assessment – Preliminary Data Highlights

- Winter load forecasts in decline:
 - Prior season inputs in models yield lower load forecasts.
 - Lower/uncertain expectations for economic growth.



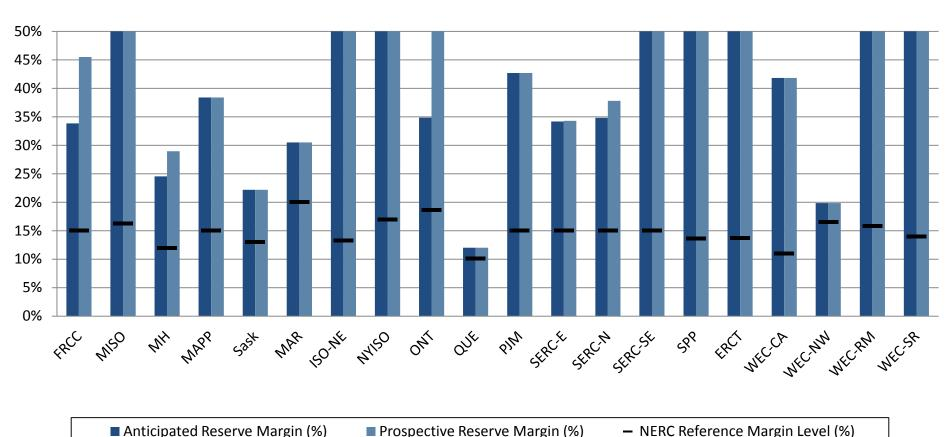


PRELIMINARY DATA – DO NOT QUOTE OR CITE AS RESULTS ARE SUBJECT TO CHANGE



2013-2014 Winter Reliability Assessment – Preliminary Data Highlights

Winter Planning Reserve Margins



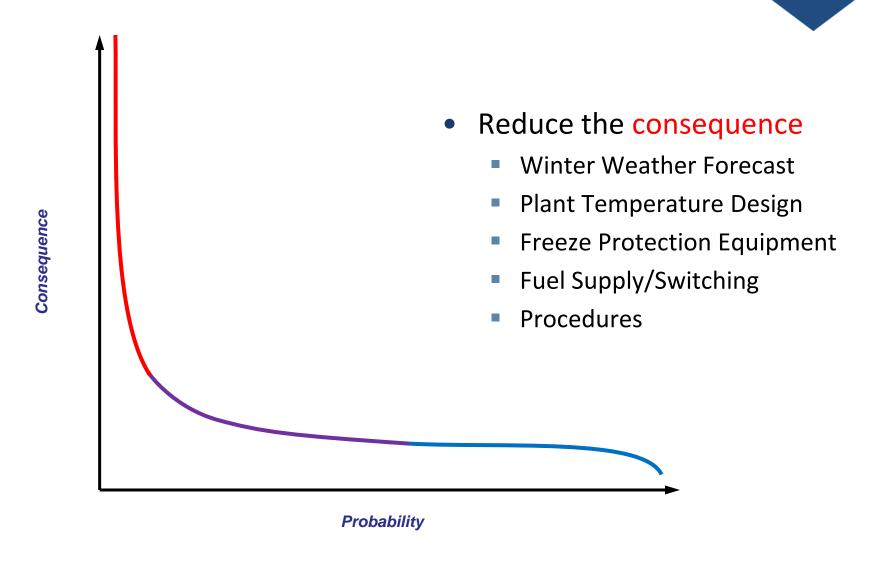
PRELIMINARY DATA – DO NOT QUOTE OR CITE AS RESULTS ARE SUBJECT TO CHANGE



- Overview of Southwest Cold Weather Event of February 1-5, 2011
- Assessment of Previous Severe Winter Weather
- Reliability Guideline
- Seasonal Forecast
- Risk Assessment
- Cold Weather Training Module
- Questions and Answers

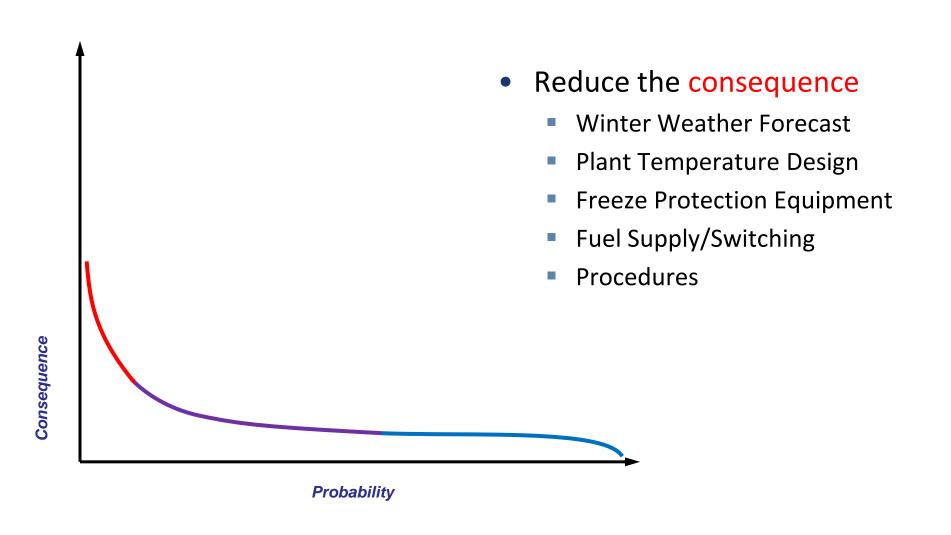


Risk Management Strategy





Risk Management Strategy





- Overview of Southwest Cold Weather Event of February 1-5, 2011
- Assessment of Previous Severe Winter Weather
- Reliability Guideline
- NERC Winter Reliability Assessment Preview 2013-14
- Risk Assessment
- Cold Weather Training Module
- Questions and Answers



Overview of Training Packet

October 2, 2013

Jerimiah McClary, Manager of Training and Education














Overview of Training Packet



Training Package



- This package offers training materials that are customizable, user-friendly, educational, and ready to use.
- This package is located on www.nerc.com and available for all Regions and registered entities for use in cold weather preparation
- Cold weather resource page
 - http://www.nerc.com/pa/rrm/ea/Pages/February-2011-Southwest-Cold-Weather-Event.aspx
- Included in this package:
 - Instructors Manual
 - Presentation PowerPoint version
 - Handouts for Students
 - Links to website with all related events and resources
- This package can be customized to users specifications

Construct of Training



- Introduction/Learning Objectives
- Purpose
- Targeted Learning Audience:
 - What Happened: Event Details extracted from the LL materials
 - Why did it happen: Weaknesses or failures of Bulk-Power System (BPS), human performance (HP) issues?
 - Recommendations: Applicable functional recommendations will be added to the training packets.
 - Entity Perspective: Learning activities are tailored to include local relevance
 - o How does this effect/apply to me/us?
 - How can we take necessary prevention (reliability assurance) steps, etc.?
 - Emphasis Key Learning Points LL from event
 - Wrap-up and review
 - NERC provided discussion questions



- While extreme cold weather events are not common in the Southwest, they do occur every few years. This document is a tool to assist you in better preparing your location for potential threats.
- The recommendations are to be used in conjunction with your current winterization practices.
- The training is intended to assist in improved reliability.

Source: Outages and Curtailments during the Southwest Cold Weather Event of February 1–5, 2011



- Provide timely, relevant information to assist registered entities prepare for extreme winter weather occurrences.
- Identify key outputs and causes that led to significant loss of capacity.
- Outline importance of maintaining thorough winterization practices.
 - February 2011 cold weather event
 - Comparison between 1989 and 2011 and other significant events
- Discuss guidelines for winter weather preparedness



At the conclusion of this webinar, attendees will be able to:

- Understand the content of the Cold Weather Training Packet and where the tools are located.
- Knowledge of the tools in the packet to create customized training for respective entities.
- Understanding of the Practical Activities and how to conduct the learning/discussion sections.



Cold Weather Training Site

Program Areas & Departments > Reliability Risk Management > Event Analysis > February 2011 Southwest Cold Weather Event

February 2011 Southwest Cold Weather Event

On Aug 16, 2011, the Federal Energy Regulatory Commission (FERC) and North American Electric Reliability Corporation (NERC) released a staff report making recommendations to help prevent a recurrence of rolling blackouts and natural gas curtailments experienced by customers in the Southwest during extreme cold weather the first week of February 2011. Concluding a six-month inquiry, the task force found a majority of the electric outages and gas shortages were due to weather-related causes. In total, approximately 1.3 million electric customers were out of service at the peak of the event on February 2, and a total of 4.4 million were affected over the course of the event from February 2 through February 4. Natural gas customers also experienced extensive curtailments of service during the event. These curtailments were longer in duration than the electric outages, because relighting customers' equipment has to be accomplished manually at each customer's location. Local distribution companies (LDCs) interrupted gas service to more than 50,000 customers in New Mexico, Arizona and Texas; New Mexico was the hardest hit with outages of over 30,000 customers. On May 9, 2011 FERC and NERC announced their staffs would create a joint task force to combine their separate inquiries. This report is a product of that effort.

February 2011 Southwest Cold Weather Event				
Туре	Title	Date		
⊞ Lessons Learned - Southwest Cold Weather Event (13)				
⊞ Previous Cold Weather Event Analysis (10)				
⊞ Southwest Cold Weather Event (3)				
Webinars and Information - Southwest Cold Weather Event (3)				

Colu Weather Hallilly Platerials	Cold	Weather	Training	Materials
----------------------------------	------	---------	----------	-----------

Type	Title	Date
7	Extreme Winter Weather Events - Instructor's Manual	10/2/2013
P	Extreme Winter Weather Events - Training Presentation	10/2/2013
72	Practical Activities Handout	10/2/2013
72	Reliability Guideline: Generating Unit Winter Weather Readiness	8/9/2013
7	FERC NERC Findings and Recommendations	8/16/2011



Extreme Winter Weather Events


Instructors Guide

October 2, 2013













Agenda	Agenda				
Lesson #	Lesson Title & Description				
1	Introduction – Objectives – Purpose – Audience				
2	February 2011 – Overview of the Severe Cold Weather Event				
3	FERC & NERC				
4	Precedence – Previous Events				
5	Winter Readiness				
6	Elements of Winter Weather Preparations				
7	Lessons Learned				
8	Question & Answer / Supplemental Photos				
9	Wrap-up / Q&A				
10	Evaluation				
	Breaks as appropriate				

Course Outcomes

At the conclusion of this session, attendees will be able to:

- Identify the contributing factors that caused the event and the consequences, as described in the event report.
- Discuss potential cold weather vulnerabilities in their respective work environments.
- Identify preventative actions that can be taken when faced with infrequent cold weather disturbances.





Contents of Instructors Manual
Introduction
Course overview
Training Coordination tips
Course Goals and Outcomes
Trainer Tools and Tips
Presentation deck with Key messages





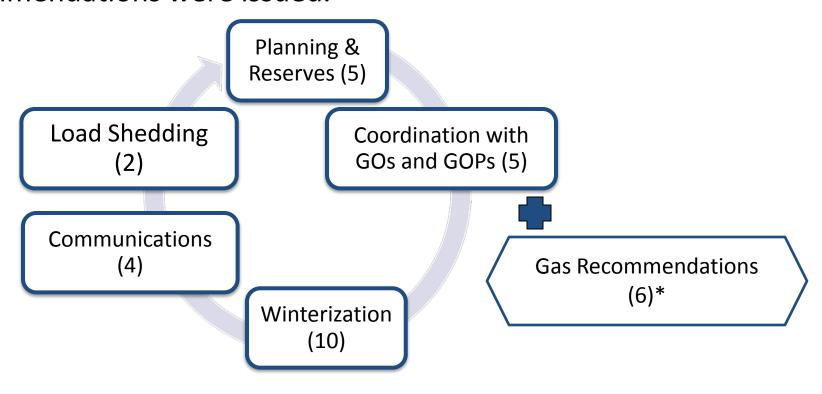
Review of the Exercises & Instructions





FERC and NERC Recommendations

On August 15, 2011, 26 Electrical Recommendations and six Gas Recommendations were issued.



Source: Outages and Curtailments During Southwest Cold Weather Event February 1–5,2011





26 Electrical Recommendations

Estimated Time	30 minutes
Lesson Objective	Participants will identify areas in their entity where the recommendations can be reviewed and possibly implemented to improve reliability.
Lesson Summary	There are many ways to ensure reliability, by taking a critical look back on prior incidents and make changes based on the findings you stand a greater chance of improved future reliability.
Materials Required	Recommendations based on the FERC/NERC final report. (p.197-217) Practical Activity Handout 1 – 26 Electrical Recommendations Flip chart to capture thoughts and ideas
Recommended Activity	Tell the participants to review the selected recommendations from the report and compare them to current practices Discuss ways in which to implement/activate recommendations from the report Capture ideas on flipchart
Delivery Tips	 Be sure to try to cover each of the recommendations that are specific to your entity. Get input and ideas from as many individuals as possible. Call time even if the group was unable to determine responses for each of the designated topics. – DON'T EXCEED planned time. [if more time required, entity and plan as needed] Off-topic or detailed comments can be added to the parking lot – encourage this process.

Print Handout located on the Cold Weather Training site for this activity

FERC/NERC 26 Recommendations for Activity 1



Evaluate Potential Problem Areas (PPAs)

In the spaces provided in the handout, list some of the systems in your facility that could potentially be affected by cold weather in the PPAs identified.

PPAs:	Local Areas of Concern:
Initiate an automatic unit trip	
Impact unit start-up	
Initiate automatic unit runback schemes and/or cause partial outages	
Cause damage to the unit	
Adversely affect environmental controls that could cause full or partial outages	
Adversely affect the delivery of fuel or water to the units	
Cause other operational problems such as slowed or impaired field devices	
Create a safety hazard	



Potential Problem Areas

Potential Problem Areas				
Estimated Time	15 minutes			
Lesson Objective	Participants will identify Potential Problem Areas, based on those identified in the final report. The focus of the activity to is to focus on those areas that can have a detrimental impact on reliability.			
Lesson Summary	There are many ways to ensure reliability, by focusing on areas that were identified based on previous events allow us to begin to eliminate areas that may pose a problem in future severe cold weather instances. Being proactive and making changes based on the findings, you stand a greater chance of improved future reliability.			
Materials Required	Recommendations based on Reliability Guidelines Generating Unit Winter Weather Readiness – Current Industry Practices Practical Activity 2 Handout Flip chart to capture thoughts and ideas			
Recommended Activity	 Tell the participants they are the subject matter experts in the entity and you are depending on them to identify and discuss Potential Problem Areas. Discuss ways in which to correct/improve reliability in these identified areas. Capture ideas on flipchart 			
Delivery Tips	Be sure to try to cover each of the areas that are specific to your environment. Also, try to get input and ideas from as many individuals as possible. Call time even if they were unable to determine responses for each of the designated topics. — DON'T EXCEED planned time. Any additional comments and or thoughts can be added to the parking lot.			

Use the Handout in Packet 1-5 Practical Activity Handout



Instructions: With a partner or group, identify items on the list in your facility and locations. Create a checklist of areas to monitor based on the Typical Problem Areas identified below.

#	Local TPAs	Locations and Labeling in Your Facility to Check before Cold Weather Event
1	Pressure Transmitters and Sensing Lines	
2	Flow Transmitters and Sensing Lines	
3	Instrument Air System	
4	Motor-Operated and Solenoid Valves	
5	Drain Lines and Steam Vents	
6	Emergency Generators	
7	Water Pipes and Fire Suppression Systems	
8	Fuel Supply	





Typical Problem Areas

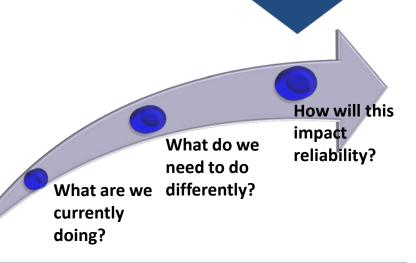
Typical Problem Areas	
Estimated Time	15 minutes
Lesson Objective	Participants will identify Typical Problem Areas, based on those identified in the final report. The focus of the activity to is to center on those areas that on the surface appear to be properly protected, but upon closer inspection there are exposed portions that lead to freezing.
Lesson Summary	To ensure reliability, the focus should not only be on the larger parts of a system but the smaller components. Any areas that are exposed can lead to failure of the system. To fully insulate a component and leave a valve, handle or flange exposed, the overall reliability could be compromised during an extreme cold weather event.
Materials Required	 Short list of Typical Problem Areas as related to your entity (list should be considered as a primer list to begin the class discussions) Practical Activity Handout 3 – Typical Problem Areas Flip chart to capture thoughts and ideas
Recommended Activity	 Tell the participants they are the subject matter experts in the entity and you are depending on them to identify and discuss Typical Problem Areas. Discuss ways in which to begin to correct improve/reliability in these identified areas. Capture ideas on flipchart
Delivery Tips	 Be sure to try to cover each of the areas that are specific to your entity. Also, try to get input and ideas from as many individuals as possible. Call time even if they were unable to determine responses for each of the designated topics. – DON'T EXCEED planned time. Any additional comments and or thoughts can be added to the parking lot – provide additional paper, sticky notes for this





Local Reliability Guidelines

In the spaces provided, list some of the guidelines you currently have in place in your facility based on the areas outlined in the Reliability Guidelines.



Topic	Reliability Recommendation	What can we do to impact reliability?
l.	Safety	
II.	Management Roles	
III.	Evaluation	
IV.	Process and Procedures	
V.	Training	
VI.	Communications	





Practical activity 4:

	D٨	liak	s ili	ity	ch	ool		
‡ +	ĸe	IIai	וווע	ILγ	un	eci	KUI	υ

ненавниу спескир								
Estimated Time 20 minutes								
Lesson Objective	Participants will identify components of their local Reliability Guidelines to compare them to the guidelines that were recommended in the overall report. During the discussions, individuals should seek areas in which they can improve on their current guidelines and areas where there are no current guidelines and discuss ways to develop guidelines.							
Lesson Summary	There have been several Cold Weather events in the past that have lead to outages on the system. In each instances there have been recommendations, and some changes based on those recommendations. To ensure future success, there has to be systems put in place and the processes institutionalized and monitored on a regular basis to ensure reliability.							
Materials Required	 Reliability Guidelines Recommendations Practical Activity Handout 4 – Local Reliability Guidelines Flipchart to Capture thoughts and ideas 							
Recommended Activity	 Tell the participants they are the subject matter experts in the entity and you are depending on them to identify and discuss potential areas of exposure. Discuss ways in which to begin to correct improve/reliability in these identified areas. Capture ideas on flipchart 							
Delivery Tips	 Be sure to try to cover each of the areas that are specific to your entity. Also, try to get input and ideas from as many individuals as possible. Call time even if they were unable to determine responses for each of the designated topics. – DON'T EXCEED planned time. Any additional comments and or thoughts can be added to the parking lot – provide additional paper, sticky notes for this 							





Local Procedures Review

In the spaces provided, list some of the local procedures you currently have in place in your facility based on the areas outlined in Attachment 1.

Local Procedures	Yes/No	Details
Work Management System		
Critical Instrumentations and Equipment Protection (identification of exposure)		
Process and Procedures: Heat Trace and Other Protection Options (missing or broken insulation)		
Supplies		
Staffing		
Communications		
Special Operations Instructions		





Practical activity 5:

4 Local Procedure Review

Estimated Time	15 minutes								
Lesson Objective	Participants will identify components of the Winter Weather Preparations Procedures as recommended in the attachment 1 document. During the exercise, individuals should review the documents and procedures that are currently being followed to see where improvements in reliability are be made.								
Lesson Summary	Based on the final report, there areas are addressed in a timely and routine manner in entity will reduce the incident of a disruption in their system. Reviewing and preparation will increase reliability.								
Materials Required	Recommendations based on list from Attachment 1 Practical Activity Handout 5 – Local Procedures Review Flip Chart to capture any thoughts and ideas								
Recommended Activity	 Tell the participants they are the subject matter experts in the entity and you are depending on them to identify and discuss potential areas of exposure. Discuss ways in which to begin to correct improve/reliability in these identified areas. Capture ideas on flipchart or via scribe 								
Delivery Tips	 Be sure to try to cover each of the areas that are specific to your entity. Also, try to get input and ideas from as many individuals as possible. Call time even if they were unable to determine responses for each of the designated topics. – DON'T EXCEED planned time. Any additional comments and or thoughts can be added to the parking lot – provide additional paper, sticky notes for this 								



Practical - NERC Lessons Learned

Review the LLs based on applicable audience.

- Talk through the LLs.
 - Question and Answer session
- Discuss how a similar situation could have happened in your facility.
- Discuss what steps can be taken to prevent a comparable occurrence in your facility.



Cold Weather: Lessons Learned



NORTH AMERICAN ELECTRIC RELIABILITY CORPORATION

About NERC 6

Governance

Standing Committees & Other

Program Areas & Departments

Filinas & Orders

Newsroom

Resources

February 2011 Southwest Cold Weather Event

On Aug 16, 2011, the Federal Energy Regulatory Commission (FERC) and North American Electric Reliability Corporation (NERC) released a staff report making recommendations to help prevent a recurrence of rolling blackouts and natural gas curtailments experienced by customers in the Southwest during extreme cold weather the first week of February 2011. Concluding a six-month inquiry, the task force found a majority of the electric outages and gas shortages were due to weather-related causes. In total, approximately 1.3 million electric customers were out of service at the peak of the event on February 2, and a total of 4.4 million were affected over the course of the event from February 2 through February 4. Natural gas customers also experienced extensive curtailments of service during the event. These curtailments were longer in duration than the electric outages, because relighting customers' equipment has to be accomplished manually at each customer's location. Local distribution companies (LDCs) interrupted gas service to more than 50,000 customers in New Mexico, Arizona and Texas; New Mexico was the hardest hit with outages of over 30,000 customers. On May 9, 2011 FERC and NERC announced their staffs would create a joint task force to combine their separate inquiries. This report is a product of that effort.

February 2011 Southwest Cold Weather Event									
Туре	Title	Date							
Lesson	s Learned - Southwest Cold Weather Event (13)								
	Wind Farm Winter Storm Issues	9/12/2012							
	Transformer Oil Level Issues During Cold Weather	9/12/2012							
7	Winter Storm Inlet Air Duct Icing	9/12/2012							
7	Capacity Awareness During an Energy Emergency Event	9/12/2012							
7	Gas and Electricity Interdependency	9/12/2012							
	Rotational Load Shed	3/6/2012							
7	Plant Operator Training to Prepare for a Winter Weather Event	1/6/2012							
₺	Transmission Facilities and Winter Weather Operations	1/6/2012							
7	Plant Onsite Material and Personnel Needed for a Winter Weather Event	1/6/2012							
7	Plant Instrument and Sensing Equipment Freezing due to Heat Trace and Insulation Failures	10/19/2011							
7	Plant Fuel Switching and Cold Weather	10/19/2011							
7	Adequate Maintenance and Inspection of Generator Freeze Protection	9/29/2011							
	Generating Unit Temperature Design Parameters and Extreme Weather Conditions	9/28/2011							



Lesson Learned Review

Lessons Learned Developed in response to the Cold Weather Event of February 1-5, 2011

Lessons Learned Developed in response to the Cold Weather Event of February 1-5, 2011												
"audience" indicates appropriate audience for the Lesson Learned -												
Target Audience												
TOPIC		Transmission Operators	Load Serving Entities	Distribution Providers	Generator Owners	Generator Operators	Reliability Coordinators	Balancing Authority	Plant Owners	Plant Operators	Interchange Authority	Purchase-Selling Entity
Rotation Load Shed		<u>Audience</u>	<u>Audience</u>	<u>Audience</u>								
Transmission Facilities and Winter Weather Operations		<u>Audience</u>			<u>Audience</u>	<u>Audience</u>						
Plant Fuel Switching Cold Weather							<u>Audience</u>	<u>Audience</u>	<u>Audience</u>	<u>Audience</u>		
Generating Unit Temperature Design Parameters and Extreme Weather Conditions					<u>Audience</u>	<u>Audience</u>	<u>Audience</u>	<u>Audience</u>				
Adequate Maintenance and Inspection of Generator Freeze Protections					Audience	<u>Audience</u>						
Plant Instrument and Sensing Equipment due to heat trace and Insulation failures					<u>Audience</u>	<u>Audience</u>						
Plant On-Site Material & Personnel needed for a Winter Weather Event					<u>Audience</u>	<u>Audience</u>						
Plant Operator Training and Prepare for a Winter Weather Event					<u>Audience</u>	<u>Audience</u>		<u>Audience</u>				
Capacity Awareness During an Energy Emergency Event		<u>Audience</u>			<u>Audience</u>	<u>Audience</u>	<u>Audience</u>	<u>Audience</u>			<u>Audience</u>	<u>Audience</u>
Winter Storm Inlet Air Duct Icing					<u>Audience</u>	<u>Audience</u>						
Wind Farm Inter Storm Issues					<u>Audience</u>	<u>Audience</u>		<u>Audience</u>				
Transformer Oil Level Issues During Cold Weather		<u>Audience</u>			<u>Audience</u>	<u>Audience</u>		<u>Audience</u>				
Gas and Electric Interdependency					<u>Audience</u>	<u>Audience</u>	<u>Audience</u>	<u>Audience</u>				
P	Prior to class print and make copies for review and discussions											



Summary of NERC Lessons Learned

Rotational Load Shed

Primary Interest Groups:

Transmission Owners, Transmission Operators, Load-Serving Entities,
Distribution Providers

Generating Unit Temperature <u>Design Parameters and</u> Extreme Weather Conditions

Primary Interest Groups:

Generator Owners, Generator Operators, Balancing Authorities, Reliability Coordinators

Plant Onsite Material and Personnel Needed for a Winter Weather Event

Primary Interest Groups:

Generator Owners, Generator Operators

<u>Transmission Facilities and</u> Winter Weather Operations

Primary Interest Groups:

Generator Owners, Generator Operators, Transmission Owners, Transmission Operators

Adequate Maintenance and Inspection of Generator Freeze Protection

Primary Interest Groups:

Generators Owners, Generator Operators

Southwest Cold Weather Event

Plant Fuel Switching and Cold Weather

Primary Interest Groups:

Reliability Coordinators, Balancing Authorities, Plant Owners, Plant Operators

Plant Instrument and Sensing Equipment Freezing due to

Heat Trace and Insulation Failures

Primary Interest Groups:

Generator Owners, Generator Operators

Plant Operator Training to Prepare for a Winter Weather Event

Primary Interest Groups:

Generator Owners, Generator Operators, Balancing Authorities



Summary of NERC Lessons Learned Continued

<u>Capacity Awareness During an</u> <u>Energy Emergency Event</u>

Primary Interest Groups:

Transmission Owners , Transmission
Operators , Reliability Coordinator ,
Generator Owners , Generator
Operators , Balancing Authority,
Interchange Authority , Purchase-Selling
Entity

Gas and Electric Interdependency

Primary Interest Groups:

Reliability Coordinator, Balancing Authorities, Generator Operators, Generator Owners, Transmission Owners, Transmission Operators (TOP) Distribution Providers (DP)

<u>Transformer Oil Level Issues</u> **During Cold Weather**

Primary Interest Groups:

Transmission Operators, Transmission Owners, Balancing Authorities, Generator Operators, Generator Owners

Winter Storm Inlet Air Duct Icing

Primary Interest Groups:

Generator Operators , Generator
Owners

Southwest Cold Weather Event

Wind Farm Winter Storm Issues

Primary Interest Groups:

Balancing Authorities, Generator Operators, Generator Owners



Cold Weather Training Packet Summary

- Cold Weather Training Packet is customizable to fit the needs of your organization
- Over 80 slides with information on the Cold Weather outage for training purposes
- 13 LLs for review and discussion
- Complete instructor manual to facilitate a training course.
- Practical activities to support understanding of topic
- Interactive links throughout package to additional resources
- Training support from NERC staff on cold weather training needs



Cold Weather Resource Documents

- Cold Weather Events: Lessons Learned
- Cold Weather Events Training Documents
 - http://www.nerc.com/pa/rrm/ea/Pages/February-2011-Southwest-Cold-Weather-Event.aspx

Reference Materials



- Report on February 1-5, 2011 Southwest Cold Weather
- Lessons Learned Southwest Cold Weather Event
- Previous Cold Weather Event Analysis
- Reliability Guideline: Generating Unit Winter Weather Readiness



 Extreme cold weather is a challenge for reliability but can be sufficiently managed with a forward looking assessment of the upcoming winter season, proper planning and risk-based preparation





Questions and Answers

Jule Tate

Manager, Event Analysis
Jule.tate@nerc.net

Jerimiah McClary

Manager of Training and Education
Jerimiah.mcclary@nerc.net

Elliott Nethercutt

Senior Technical Analyst Reliability Assessment Elliott Nethercutt@nerc

Elliott.Nethercutt@nerc.net